

IT-36CIID





FEATURES

Monitor and control remotely with Wi-Fi connectivity

Accepts custom panels for an integrated look within cabinetry or stainless-steel accessory panels and handles to match other Sub-Zero, Wolf, and Cove products

Preserves frozen foods with frigid, dry air

Controls temperature within one degree of setpoint

Locks in cold air with a magnetic door seal system

Fight spoilage and odors with a NASA-inspired air purification system

Filters water and ice, removing contaminants, chlorine taste, and odor

Delivers fresh, filtered water through an internal dispenser designed to discreetly rest within the refrigerator

Yields ice automatically and "max ice" for additional production

Keeps produce fresher with high-humidity, sealed crisper and delidrawers

Refer to freshness cards for tips on food preservation, use, and care

Promotes easy clean-up with Nano-coated, spill-proof shelves

Control brightness with soft-on LED lighting

ACCESSORIES

Air Purification Cartridge

Egg Container

Reduced Toekick Divider

Stainless Steel Side Panel

Stainless Steel Top Panel

Water Filter

Stainless Steel Tubular Handles

Stainless Steel Pro Handles

Dual Installation Kits

Stainless Steel Door Panels With Pro Handle

Stainless Steel Door Panels With Tubular Handle

Stainless Steel Drawer Panels With Pro Handles


Stainless Steel Drawer Panels With Tubular Handles

Stainless Steel Dual Installation Kickplates

Accessories are available through an authorized dealer. For local dealer information, visit subzero-wolf.com/locator.



HANDLE ACCESSORIES



PRODUCT DETAILS

REFRIGERATOR

- · LED refrigerator and freezer lights
- · 4 glass refrigerator shelves (3 adjustable; 1 stationary)
- · Crisper drawer with dividers and sliding cover
- 3 door bins (2 adjustable; 1 stationary)
- · 1 adjustable dairy compartment
- · Internal water dispenser

FREEZER

- 2 full-extension roll-out freezer drawers; one with adjustable dividers
- · Automatic ice maker with removable ice container

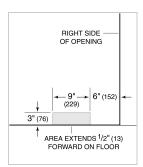


PRODUCT SPECIFICATIONS

Door Clearance 34 1/2 Drawer Clearance 18 3/8 Refrigerator Capacity 13.3 cu. ft Freezer Capacity 6.4 cu. ft Electrical Supply 115 VAC, 60 Hz Electrical Service 15 amp dedicated circuit Plumbing Supply 1/4" OD copper, braided stainless steel of PEX tubing	Model	IT-36CIID
Drawer Clearance 18 3/8 Refrigerator Capacity 13.3 cu. ft Freezer Capacity 6.4 cu. ft Electrical Supply 115 VAC, 60 Hz Electrical Service 15 amp dedicated circuit Plumbing Supply 1/4" OD copper, braided stainless steel of PEX tubing	Dimensions	36"W x 84"H x 24"D
Refrigerator Capacity 13.3 cu. ft Freezer Capacity 6.4 cu. ft Electrical Supply 115 VAC, 60 Hz Electrical Service 15 amp dedicated circuit Plumbing Supply 1/4" OD copper, braided stainless steel of PEX tubing	Door Clearance	34 1/2"
Freezer Capacity Electrical Supply 115 VAC, 60 Hz Electrical Service 15 amp dedicated circuit Plumbing Supply 1/4" OD copper, braided stainless steel of PEX tubing	Drawer Clearance	18 3/8"
Electrical Supply Electrical Service 15 amp dedicated circui Plumbing Supply 1/4" OD copper, braided stainless steel of PEX tubing	Refrigerator Capacity	13.3 cu. ft.
Electrical Service 15 amp dedicated circuit Plumbing Supply 1/4" OD copper, braided stainless steel of PEX tubing	Freezer Capacity	6.4 cu. ft.
Plumbing Supply 1/4" OD copper, braided stainless steel o PEX tubing	Electrical Supply	115 VAC, 60 Hz
PEX tubing	Electrical Service	15 amp dedicated circuit
Plumbing Pressure 35–120 ps	Plumbing Supply	1/4" OD copper, braided stainless steel or PEX tubing
	Plumbing Pressure	35–120 psi

ELECTRICAL

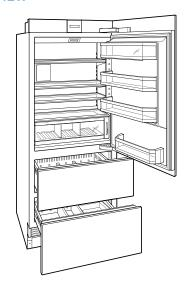
PLUMBING



PANEL SPECIFICATIONS For complete panels specifications including width/height, weight requirements and thickness requirements visit subzero-wolf.com/reveal.

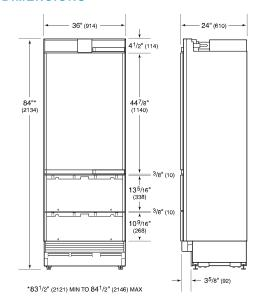
 $\textbf{NOTE:} \ \mathsf{Dimensions} \ \mathsf{in} \ \mathsf{parenthesis} \ \mathsf{are} \ \mathsf{in} \ \mathsf{millimeters} \ \mathsf{unless} \ \mathsf{otherwise} \ \mathsf{specified}$

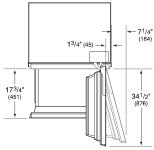
INTERIOR VIEW



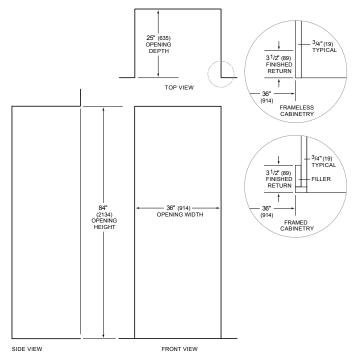
This illustration is intended for interior reference only and may not represent the exterior of the model being specified.

DIMENSIONS





STANDARD INSTALLATION



NOTE: 31/2" (89) finished returns will be visible and should be finished to match cabinetry