

SDTLD48321

DOUBLE THRESHOLD LINEAR DRAIN SHOWER BASE



COLOUR OPTIONS ARE MADE TO ORDER - NO REFUND - NO RETURN -

BLACK FINISH



MODEL No: SDTLD4832L2 (LEFT HAND DRAIN)
MODEL No: SDTLD4832R2 (RIGHT HAND DRAIN)

BISCUIT FINISH



MODEL No: SDTLD4832L3 (LEFT HAND DRAIN)
MODEL No: SDTLD4832R3 (RIGHT HAND DRAIN)

CUSTOMIZE YOUR SHOWER BASE

ALL UPCHARGE OPTIONS ARE MADE TO ORDER - NO REFUND - NO RETURN -

AVAILABLE CUSTOMIZATION OPTIONS	MODEL No.
TEXTURED BOTTOM	C4
DOUBLE TILING FLANGE	C5
TEXTURED BOTTOM + DOUBLE TILING FLANGE	C45

DESCRIPTION:

- · Double Threshold / Opening
- White finish
- · Left or right hand threshold opening
- Off-set Drain location
- Default white linear drain cover included
- High gloss / Crack-resistant acrylic
- Made in Canada

5.5" / 140mm

• Complies with CSA & IAPMO standards.

SHIPPING INFORMATION:

• Length: 50" / 1270mm

• **Net Weight:** 23 kg / 51lbs

• Width: 34" / 864mm

• Gross Weight: 25 kg / 55lbs

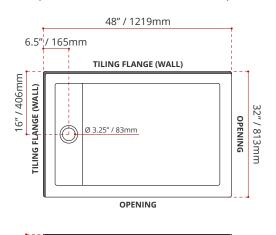
• Height: 8" / 203mm

SDTLD4832L1

Valley's double threshold, offset linear drain acrylic shower bases are meant to be installed in a corner setting. A white drain cover

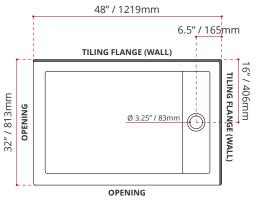
is included. Complies with CSA & IAPMO standards.


(LEFT HAND DRAIN LOCATION)
(RIGHT HAND THRESHOLD / OPENING)



SDTLD4832R1

(RIGHT HAND DRAIN LOCATION)
(LEFT HAND THRESHOLD / OPENING)







4" / 102mm