

# **SDTCD48321**

## DOUBLE THRESHOLD CENTER DRAIN SHOWER BASE



COLOUR OPTIONS ARE MADE TO ORDER - NO REFUND - NO RETURN -

#### **BLACK FINISH**



MODEL No: SDTCD4832L2 (LEFT HAND THRESHOLD)

MODEL No: SDTCD4832R2 (RIGHT HAND THRESHOLD)

# **BISCUIT FINISH**



MODEL No: SDTCD4832L3 (LEFT HAND THRESHOLD)

MODEL No: SDTCD4832R3 (RIGHT HAND THRESHOLD)

Valley's double threshold, center drain acrylic shower bases are meant to be installed a corner setting. All acrylic shower bases have been redesigned with a minimal 3" threshold. Valley's acrylic shower bases are made at our facility in Mission, BC (Canada) out of high gloss, crack-resistant acrylic.

#### **DESCRIPTION:**

- · Double Threshold / Opening
- White Finish
- Left or right hand threshold opening
- Center Drain
- High gloss / Crack-resistant acrylic.
- · Made in Canada.
- Complies with CSA & IAPMO standards.

## **CUSTOMIZE YOUR SHOWER BASE**

ALL UPCHARGE OPTIONS ARE MADE TO ORDER - NO REFUND - NO RETURN -

AVAILABLE CUSTOMIZATION OPTIONS	MODEL No.
TEXTURED BOTTOM	C4
DOUBLE TILING FLANGE	<b>C5</b>
TEXTURED BOTTOM + DOUBLE TILING FLANGE	C45

## SHIPPING INFORMATION:

• Length: 50" / 1270mm

• Net Weight: 23 kg / 51lbs

• Width: 34" / 864mm

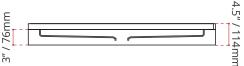
• Gross Weight: 25 kg / 55lbs

• Height: 8" / 203mm

# SDTCD4832L1

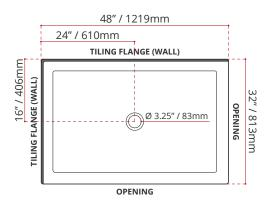
(LEFT HAND THRESHOLD OPENING)

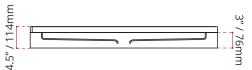




# SDTCD4832R1

(RIGHT HAND THRESHOLD OPENING)





CSA B24S1 (2004)
CSA B45.5 (2002)
ANSI 7124.1,2 (2005)

DISCLAIMER: Measurements may vary  $\frac{1}{2}\, 1\!\!\! 4''$  (Diagram Not to scale)