



SPECIFICATIONS – Signature Control

Construction	6061 Aluminum
Display	5" Capacitive Touch screen
Display Full Color	16.7M
Display resolution	480 x 800
Interface	Single Touch

Signatouch Series operational features:

• Digital Shower

- Operates flow, temperature, and output
- Steam Shower
 - Operates time, temperature, and auto powerflush
- Light Sound and rainhead

Control linked Bluetooth device

• Control moodlight, shower light, and chromatherapy.

Installation Notes:

The control should be installed 60" inches from the floor of the shower, inside the shower only, and away from the steam head.

Product Specification:

The user interface control shall be 5.8" x 4" x 0.7" in dimension. The Control shall be made of billet and includes the ability to operate and control: Smart Steam, Fast Start, Auto PowerFlush, Light and Sound System. By using a 100% networked digital technology.

Signatouch Series features:

- Can be mounted vertically or horizontally
- 2 user settings
- Day clock
- 15 finishes

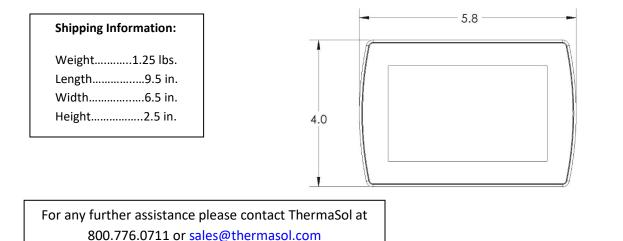
Finish Chart:

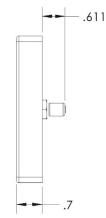
Replace the -xx in part number STCM-xx. With your desired finish.

- PC = Polished Chrome
- PB = Polished Brass SB = Satin Brass
- AB = Antique Brass COP = Polished Copper ACOP = Antique Copper
- MB = Matte Black
- BN = Black Nickel AN = Antique Nickel PG = Polished Gold ORB = Oil Rubbed Bronze
 - WHT = White

PN = Polished Nickel

SN = Satin Nickel





Visit <u>www.thermasol.com</u> for a complete product definition







SPECIFICATIONS – SteamVection Steam Head

Construction	Brass
Aromatherapy	Integral Reservoir

Installation Notes:

The steam head should be installed 24 inches from the floor, and 6 inches from any corner, inside the shower only, and as far away from the controller and shower fixtures as possible.

The steam head housing requires a 1-1/8" hole in the shower wall, and must be flush with the finished wall and sealed to the wall to not allow vapor or water behind it. Use $\frac{1}{2}$ " copper fittings to attach the housing to the steam outlet. See the full steam head housing instructions within your generator installation guide.

Product Specification:

The steam head shall be approximately 1.75" x 1.75" in the square version, and a 1.75" Dia. For the round version. The steam head is made from brass alloy and includes an aromatherapy well.

Shipping Information:

Weight 1 lbs.
- 0 -
Length9.5 in.
Width3.5 in.
Height2.5 in.

For any further assistance please contact ThermaSol at 800.776.0711 or <u>sales@thermasol.com</u>

Finish Chart:

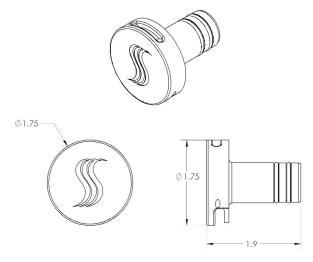
Select desired finish and replace XX with code. No-Touch Aromatherapy steam head and control finishes.

- PC = Polished Chrome SC = Satin Chrome PB = Polished Brass
- SB = Satin Brass AB = Antique Brass
- COP = Polished Copper
- ACOP = Antique Copper MB = Matte Black
- BN = Black Nickel AN = Antique Nickel

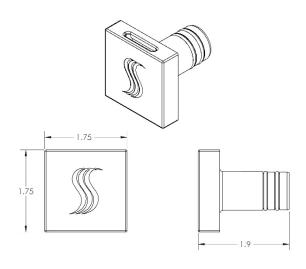
PN = Polished Nickel

SN = Satin Nickel

- PG = Polished Gold
- ORB = Oil Rubbed Bronze
- WHT = White







Square Style