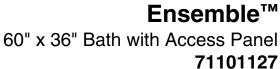


Features

- Alcove installation
- 16" apron
- Vikrell material
- Right drain
- Removable access panel
- Compatible with tile-down installation
- Compatible with Ensemble wall set (71104100)







ADA

Codes/Standards CSA B45.5/IAPMO Z124 ASTM E162 ASTM E662 Greenguard UL 2818 - Gold ADA ICC/ANSI A117.1

Warranty – Bathing Fixtures (and) Kitchen and Utility Sinks Made of Solid Vikrell[®] Material

See website for detailed warranty information.

Available Colors/Finishes

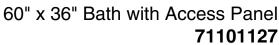
Color tiles intended for reference only.

Color Code Description

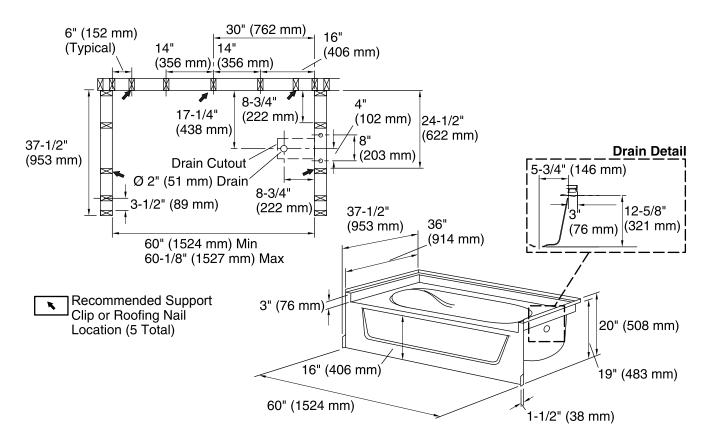
0 White

96 KOHLER Biscuit









Technical Information

All product dimensions are nominal.Installation:Three-wall alcoveDrain location:RightBasin area, bottom:40" x 21" (1016 mm x 533 mm)Basin area, top:52" x 29" (1321 mm x 737 mm)Water depth:11" (279 mm)Water capacity:40 gal (151.4 L)Minimum flat for door:3-1/4" (83 mm)Maximum door width:58-1/2" (1486 mm)

Notes

Install this product according to the installation instructions.

Studs should be positioned roughly as shown. Double studding is recommended for pivot shower door installations.

ADA compliant when installed to the specific requirements of these regulations.