

RUR199e, RUR160e

EXTERNAL (OUTDOOR) CONDENSING TANKLESS WATER HEATER

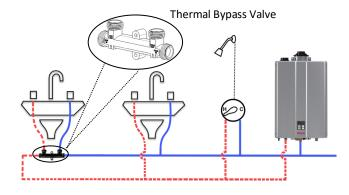
(WITH INTEGRATED RECIRCULATION PUMP)



CIRC-LOGIC RECIRCULATION **TECHNOLOGY**

Rinnai Circ-Logic recirculation technology allows users to set recirculation patterns that coincide with their hot water usage patterns. Hot water is available when needed, without the expense of circulating it during times of inactivity. Two recirculation modes are available:

- Dedicated Mode With a dedicated return line, the integrated pump recirculates water from the tankless water heater through the return line and back to the heater.
- Crossover Mode In applications where a dedicated return line is not available or is difficult to install, ThermaCirc360® technology allows for the simple installation of a Thermal Bypass Valve (included with purchase) at the fixture farthest away from the water heater.



EASE OF INSTALLATION AND SERVICEABILITY

- Compact Design to Save Space
- Wi-Fi Technology for Remote Monitoring and Management
- Simple Gas Conversion

SUPER-HIGH-EFFICIENCY (CONDENSING) **TANKLESS WATER HEATER**

Installation Type	External (Outdoor) Appli	External (Outdoor) Applications		
Model Numbers	RUR199e (REU-NP3237W-US)			
	RUR160e (REU-NP2530W-US)			
Approved Gas Types	Natural and Propane			
	ALD CERTIFIED.	UEF: 0.93		
Efficiency	Ratings not certified by AHRI	EF: 0.96		
High Altitude Approved	Up to 10,200 ft (3,109 m)			
Water Flow Control	·	Water Flow Sensor, Electronic Water Control and Bypass Control		
Controller	Standard: MC-91-2US Required for Recirculation: MC-195T-US or control·r™ Wi-Fi Module (Included)			
Certifications	AHRI, ANSI Z21.10.3, CSA 4.3, and ENERGY STAR®			

Warranty

- Heat Exchanger: 15 years or 12,000 operation hours, whichever occurs
- All Other Parts and Components: 5 Years
- Reasonable Labor: 1 Year

Safety Devices

Flame Failure - Flame Rod, Boiling Protection, Combustion Fan RPM Check, Over Current - Glass Fuse, Remaining Flame (OHS) and Automatic **Frost Protection**

Included with Purchase

Tankless Water Heater, control·r™ Wi-Fi Module, Thermal Bypass Valve, Pressure Relief Valve and Adapter, Isolation Valve Kit, Integrated Controller, and Recirculation Pump Cable

Additional Features

- Complies with South Coast
 Ultra Low NOx Air Quality Management District 14 ng/J or 20 ppm **NOx Emission Levels**

 - Tankless Rack System™ Compatible
 - 1/2 in. (13 mm) Gas Line Compatible

OPTIONAL ACCESSORIES

Room Air Screen, Condensate Neutralizer, ScaleCutter, Drain Down Kit, Additional Controllers, Pipe Cover, Recirculation Pump, DPS/MIS Switch, EZConnect™ Cables, Wireless Accessories, and many more. Visit rinnai.us for a complete list of accessories.











CERTIFIED TO ANSI Z21.10.3 - CSA 4.3

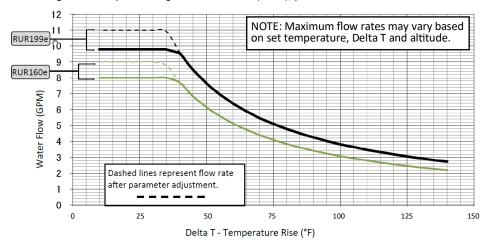
SENSEI™ TECHNICAL SPECIFICATIONS

	SPECIFICATION	RUR199e	RUR160e		
Dime	nsions - w, h, d	18.5 in. x 26.4 in. x 11.4 in. (470 mm x 670 mm x 290 mm)			
Minir Btu/h	mum Gas Consumption า	15,000			
Maximum Gas Consumption Btu/h		199,000	160,000		
Flow Rate ¹ (Min - Max)		0.26 - 9.8 GPM (1.0 - 37 L/min)	0.26 - 8.0 GPM (1.0 - 30 L/min)		
Max Flow Rate with Parameter Adjustment		11 GPM (42 L/min)	9 GPM (34 L/min)		
Weig	ht	73 lb (33 kg)	71 lb (32 kg)		
Soun	d Level	53 dB	52 dB		
	Normal	81 W	49 W		
Electrical	Standby	1.3 W			
	Freeze Protection	198 W			
E	Max Current	4 Amps			
	Fuse	10 /	Amps		
Temperature		 Minimum: 98° F (37° C) Default 120° F (49° C) Crossover Mode Maximum: 120° F (49° C) Default 140° F (60° C) With Parameter Adjustment 			
By-Pass Flow Control		Electronic			
Gas Supply Pressure ²		 Natural: 3.5 in. w.c 10.5 in. w.c. Propane: 8.0 in. w.c 13.5 in. w.c. 			
Igniti	on System	Direct Electronic Ignition			
Electronic Connections		 Appliance: AC 120 Volts, 60Hz. Temperature Controller: DC 12 Volts (Digital) 			
		 Minimum: 50 PSI (Recommended 60-80 PSI for max performance) Maximum: 150 PSI 			
Conti	Controller Cable Non-Polarized Two Core Cable (Minimum 22 AWG)		inimum 22 AWG)		
Servi	• Gas Supply: 3/4 in. (19 mm) NPT • Cold Water Inlet: 3/4 in. (19 mm) NPT • Hot Water Outlet: 3/4 in. (19 mm) NPT • Condensate Drain: 1/2 in. (13 mm) NPT				
Clear	● Top: 2 in. (51 mm)*				

- * 0 in. from vent components
 ** Clearance for servicing is 24 in. (610 mm) in front of water heater
 *** Add 0.25 in. (6.35 mm) for recess box

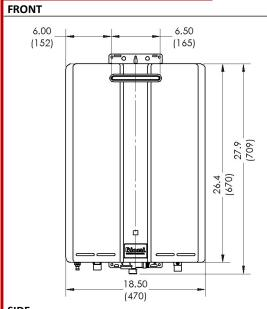
SENSEI™ WATER FLOW CURVE

Flow curves apply only to incoming water temperatures of 70° F (21° C) or less. For incoming water temperatures greater than 70° F (21° C), please contact Rinnai.

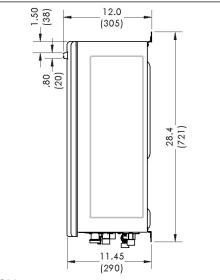


SENSEI™ DIMENSIONS

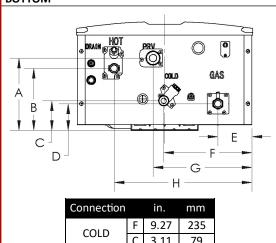
in. (mm)



SIDE



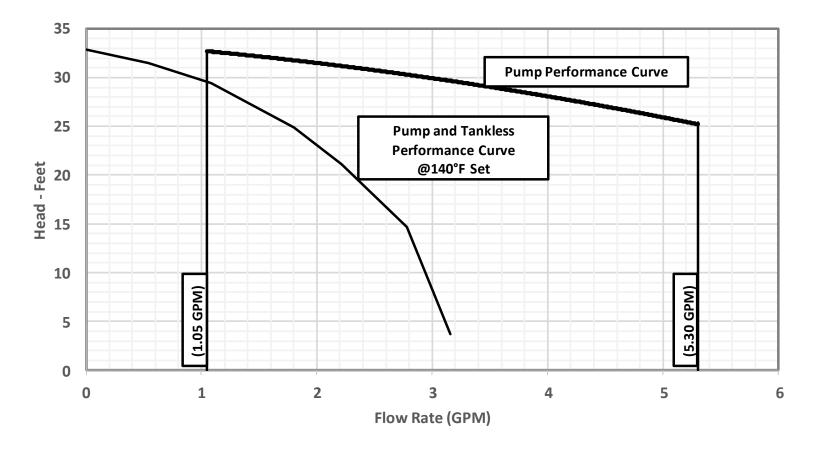
воттом



Connection		in.	mm
COLD	F	9.27	235
	С	3.11	79
НОТ	Н	14.49	368
	В	6.52	166
GAS	Ε	3.57	91
	D	2.79	71
PRV	G	10.40	264
	Α	7.60	193

 $^{^1}$ Minimum flow may vary slightly depending on the temperature setting and the inlet water temperature. Minimum activation flow is 0.4 GPM (1.5 L/min). 2 The maximum gas supply pressure must not exceed the value specified by the manufacturer.

SENSEI™ PUMP PERFORMANCE AND PUMP + TANKLESS PERFORMANCE CURVE



The RUR pump has an operation range of 1.05 GPM to 5.30 GPM

Internal Recirculation Pump Control Internal Pump

Maximum Recirculation Pipe Lengths

Built-in Rinnai Circ-Logic: Recirculation program cycles internal pump Integrated pump and bypass technology allow for recirculation through a dedicated return line or thermal bypass valve.

- 400 equivalent feet for 3/4 in. pipe diameter
- 100 equivalent feet for 1/2 in. pipe diameter

Take equivalent elbow lengths into consideration when calculating pipe length.

For dedicated return lines: Total length includes both hot water supply and dedicated return lines.

Cross-over mode: Total length includes both hot water supply and cold water piping length from the tankless water heater to the thermal bypass valve. Cross-over mode requires the use of a thermal bypass valve (included).