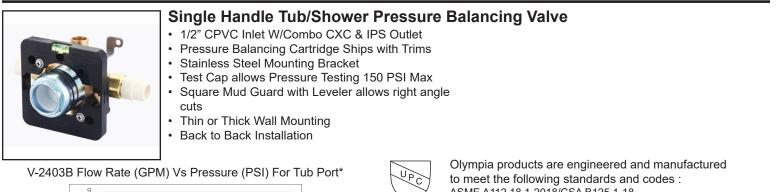
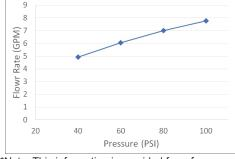
## V-2403B Valve Series





**Olympia Faucets** VALUE FOR BUILDERS

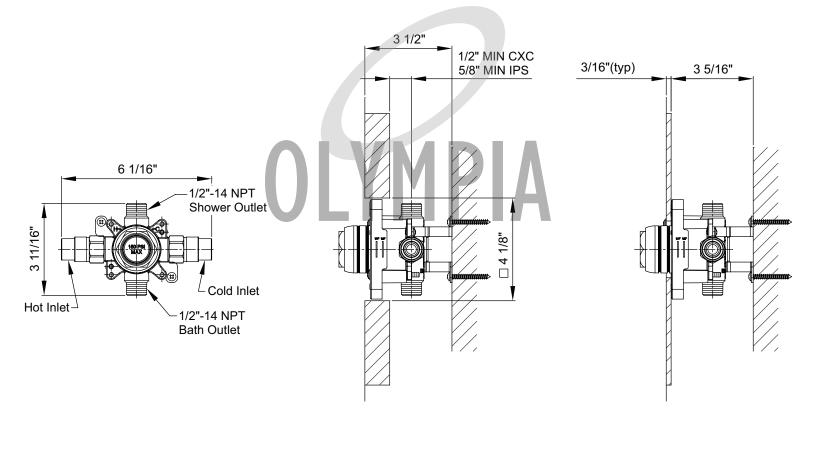
\*Note: This information is provided for reference only. Actual Flow Rate may vary depending on installation and inlet pressures.



ASME A112.18.1-2018/CSA B125.1-18 IAPMO LISTED

Note: V-23XX and V-24XX series valves can be tested when test cap installed with air (150 PSI) or water (150 PSI).

Note: Cartridge operational at pressures 20 PSI to 100 PSI.



THICK WALL

## THIN WALL