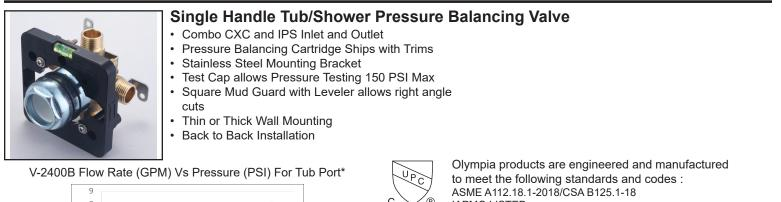
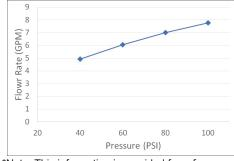
## ECIFICATION S



## Olympia Faucets VALUE FOR BUILDERS

## V-2400B Valve Series





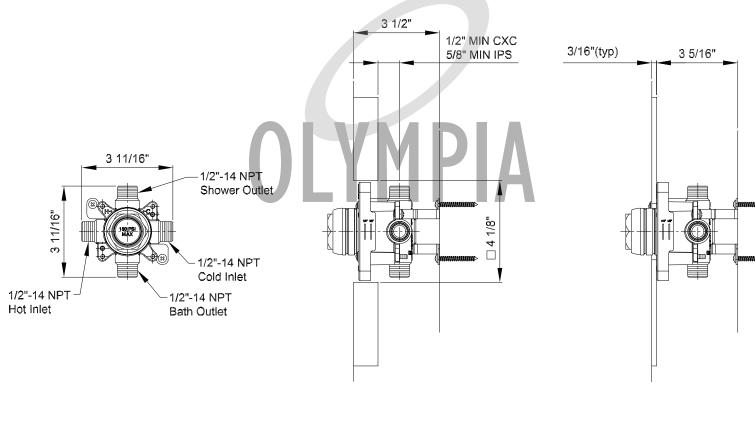
\*Note: This information is provided for reference only. Actual Flow Rate may vary depending on installation and inlet pressures.



IAPMO LISTED

Note: V-23XX and V-24XX series valves can be tested when test cap installed with air (150 PSI) or water (150 PSI).

Note: Cartridge operational at pressures 20 PSI to 100 PSI.



THICK WALL