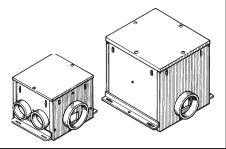


# MODELS MP100, MP140, MP200 & MP280 MULTI-PORT REMOTE IN-LINE VENTILATORS



Improves overall indoor air quality throughout all levels of the house.

### **FEATURES**

### BLOWER:

- High pressure, centrifugal blowers accommodate many ducting configurations
- Motors designed for continuous operation
- Permanently-lubricated motors assure worry-free operation
- Permanent Split Capacitor (PSC) motors are used for quiet operation and low power consumption
- Plug-in motor rated at 120 VAC, 60 HZ operation
- HVI certified to assure consistent operating performance

### HOUSING:

- Rugged 20 gage steel housing finished with electricallybonded epoxy paint
- May be installed in virtually any orientation ceiling, wall or floor
- In-line installation assures quiet operation
- Easily removable panel permits quick access to blower for cleaning and servicing without disturbing ductwork
- (4) 4" round inlets and 6" round outlet for easy duct connections
- All wiring and ductwork can be connected from the outside of the housing - no need to remove access panel or blower.





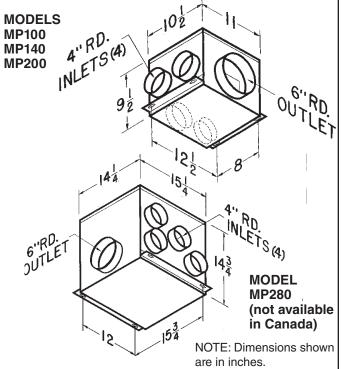
### TYPICAL SPECIFICATION

The in-line ventilator shall be Broan Model MP100 (Broan Model MP140) (Broan Model MP200) (Broan Model MP280, not available in Canada).

Ventilator to have steel housing with cover that permits quick access to blower for cleaning or service, without removing ductwork. All wiring to be done from outside of housing. Unit will allow connection of up to (4) 4" round inlet ducts and a 6" round outlet duct.

Blower shall be designed for continuous operation using a permanently lubricated, PSC (Permanent Split Capacitor) motor and a centrifugal blower wheel.

Unit to be U.L. listed and HVI certified.



Broan-NuTone LLC, 926 West State Street, Hartford, WI 53027 (1-800-637-1453)

Broan-NuTone Canada ULC Mississauga, Ontario Canada L5T 1H9 www.broan.ca 1-888-882-7626

REFERENCE	QTY.	REMARKS	Project
			Location
			Architect
			Engineer
			Contractor
			Submitted by Date

# PERFORMANCE RATINGS - MODELS MP100, MP140, MP200 & MP280

## AMCA LICENSED PERFORMANCE -

Model		CFM @	Static Pres	sure (Ps -	Inches of H	l <sub>2</sub> 0)		_	Nominal	Duct
No.	0.0	0.2	0.25	0.4	0.6	0.8	Volts	Amps	RPM	Size
MP100	120	110	107	97	81	-	120	.5	2750	6" RD
MP140	164	150	145	133	115	103	120	.8	2950	6" RD
MP200	224	210	208	200	189	174	120	1.3	2950	6" RD
MP280	304	290	284	265	230	190	120	2.5	1650	6" RD

The performances shown are with inlet grille, backdraft damper and outlet duct. RPM shown is nominal and the performance is based on actual speed of test.

"Broan-NuTone LLC certifies that the models shown herein are licensed to bear the AMCA Seal. The ratings shown are based on tests and procedures performed in accordance with AMCA Publication 211 and comply with the requirements of the AMCA Certified Ratings Program."

### HVI PERFORMANCE —

MODEL	CFM		
NUMBER	.2" Ps	.4"Ps	
MP100	110	98	
MP140	150	141	
MP200	210	200	
MP280	290	265	



HVI-2100 CERTIFIED RATINGS comply with new testing technologies and procedures prescribed by the Home Ventilating Institute, for off-the-shelf products, as they are available to consumers. Product performance is rated at 0.1 in. static pressure, based on tests

conducted in AMCA's state-of-the-art test laboratory. Sones are a measure of humanly-perceived loudness, based on laboratory measurements.

# WEIGHT -

MODEL	SHIPPING		
NO.	WT.		
MP100	15.8 lb.		
MP140	16.2 lb.		
MP200	16.3 lb.		
MP280	30.5 lb.		

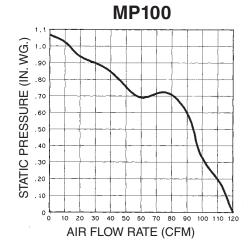


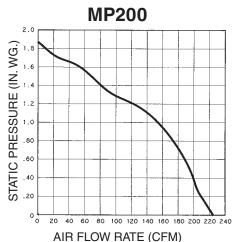
### **SELECTION GUIDE -**

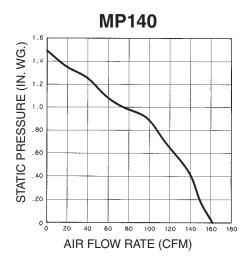
DWELLING SIZE RANGE (Sq. Ftg.) (include finished basement area)					
MODEL	.50 AC/HR*	.35 AC/HR*	.30 AC/HR*		
MP100 MP140 MP200 MP280	1590 2235 3120 4260	2271 3192 4457 6085	2650 3725 5200 7100		

\*AC/HR = Air Changes per Hour Based on 8' ceilings, CFM @ .25Ps

SQ. FT. X  $10.764 = M^2$ 







# MP280 (not available in Canada)

