

## **VANDER**

#### **Features**

- Solid brass construction
- Face plate with ADA compliant traditional cross handle
- 1.8 gallons (6.7 liters) per minute maximum flow rate showerhead
- ADA compliant traditional cross handle assembly for control valve
- Intended for use with Newport Brass rough valve(s) as specified (Required Accessory)

#### **Shower Trim**

3-2904BP

Also 3-562

#### **Codes / Standards Compliance**

Meets or exceeds the following at date of manufacture:

- ASME A112.18.1/CSA B125.1
- IAPMO/cUPC
- IPC
- ADA
- ICC/ANSI A117.1
- ASSE 1016
- Energy Policy Act of 1992
- EPA Watersense
- All applicable US Federal and State material regulations

### **Colors / Finishes**

- 10B: Oil Rubbed Bronze
- 15: Polished Nickel
- 15S: Satin Nickel PVD
- 26: Polished Chrome
- Other: Refer to the Newport Brass catalog for additional color/finish options.









3-562

#### **Specified Model**

Model	Description	Colors   Finishes	
3-2904BP	Shower Trim	☐ 10B ☐ 15 ☐ 15S ☐ 26 ☐ Other	
3-562	Diverter/Flow Control Trim	☐ 10B ☐ 15 ☐ 15S ☐ 26 ☐ Other	

# Required Accessory

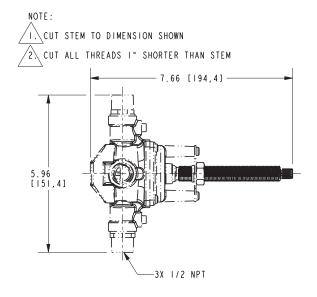
Image			
Part Number	1-594	1-684	1-617
Inlet/Outlet Size	1/2"	1/2"	1/2"
Description	Balance Pressure (BP)	Balance Pressure (BP)	Diverter (3/4 Port)
Application	Shower (or Tub) Valve (Choose One)		Control Valve (Optional)

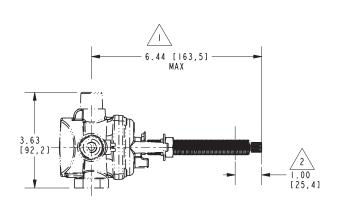
### Product Specification Add "Color / Finish" suffix to Model number, below.

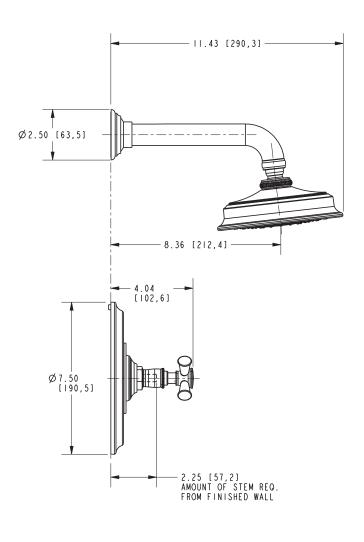
The single-control Shower Trim shall be made of solid brass construction. Shower Trim shall include showerhead with arm and flange and faceplate with ADA compliant handle. Showerhead shall have a maximum flow rate of 1.8 gallons (6.7 liters) per minute. Shower System Control Valve Trim(s) (Escutcheon/Handle) shall be ADA compliant when used with specified Shower System Control Valve. Shower Trim shall be Newport Brass Model 3-2904BP/\_\_\_\_ and single-control Shower rough valve shall be Newport Brass Model 1-\_\_\_\_. [Optional Shower System Control Valve Trim (Escutcheon/Handle) shall be 3-562/\_\_\_\_ and Shower System Control Valve shall be 1-617].

## 3-2904BP

#### **PRODUCT DIMENSIONS** (Units are in inches)







**Vander Shower Trim** 

3-2904BP