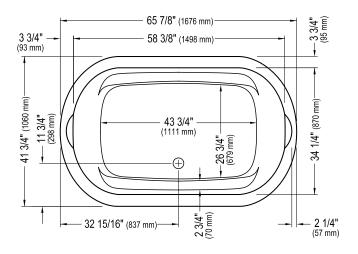
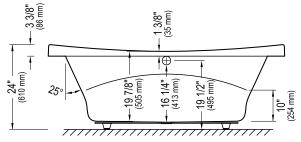
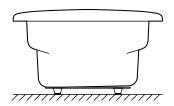


## **REVELATION 4266**

## Bathtub







produitsneptune.com 09-2017

<sup>\*</sup>A bathtub fitted with back jets can cause the pump to protrude by approximately 3" from the overall dimension.

<sup>\*\*</sup>All dimensions are approximate and subject to change without notice.

Please refer to the installation guide before beginning the installation