Arlys™ Technical Specification Double Paper Holder

Y5788

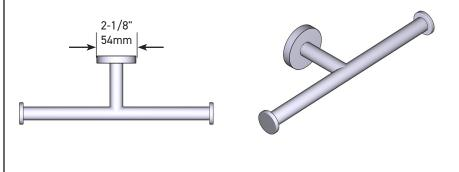
Stock Numbers:

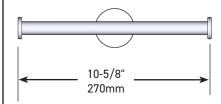
- Y5788CH Double Paper Holder Chrome Finish
- Y5788BN Double Paper Holder
 Brushed Nickel Finish
- Y5788BL Double Paper Holder Matte Black Finish

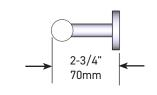
Materials:

Double Paper Holder is constructed of zinc.

Dimensions:







Installation Instructions:

- 1. Remove the mounting post from the body by loosening the set screw.
- Position the mounting post on the wall at desired location with notch facing down.
- One at a time, place each anchor screw through the mounting post, centered in the large hole. Using a Phillips screwdriver, turn the anchor screw while applying pressure. Screw will self drill and tap into drywall. Do not over tighten.
- 4. Place assembly over the mounting post, setscrew facing down.
- 5. Tighten set screw.

Cleaning Instructions:

To preserve the fine finish of this product, clean only with a soft damp cloth. Dry well. Do not use commercial or abrasive cleaners.

Stock Number:	Double Paper Holder
By Moen Incorporated	

25300 AL MOEN DRIVE • NORTH OLMSTED, OH 44070 CORPORATE HEADQUARTERS: (800) 321-8809 • FAX: (800) 848-6636 INTERNATIONAL: (440) 962-2000 • FAX: (440) 962-2726 CUSTOMER SERVICE (USA): 800-882-0116 • FAX: (888) 379-2720 WWW.MOEN.COM

© 2021 Moen Incorporated. Moen is a registered trademark and Aryls is a trademark of Moen Incorporated. All rights reserved.

