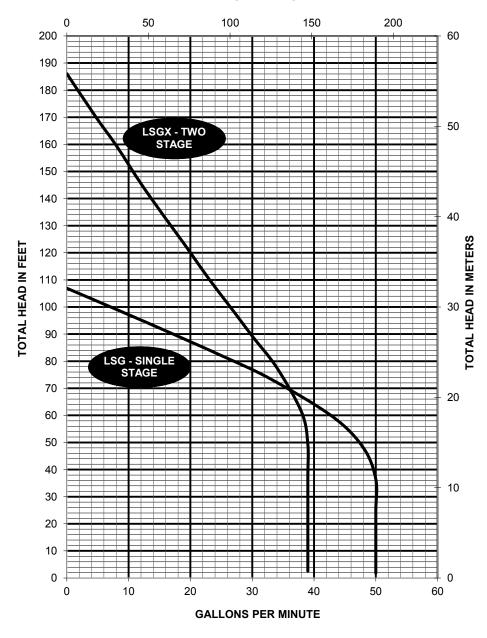


Pump Specifications

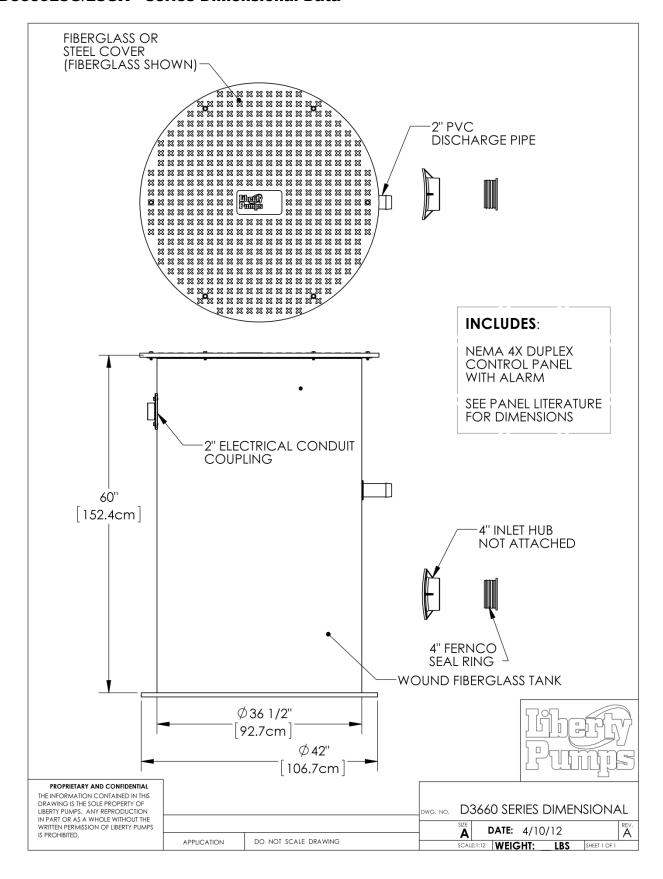
D3660LSG, D3660LSGX Omnivore® 2HP Duplex Grinder Packages

LITERS PER MINUTE

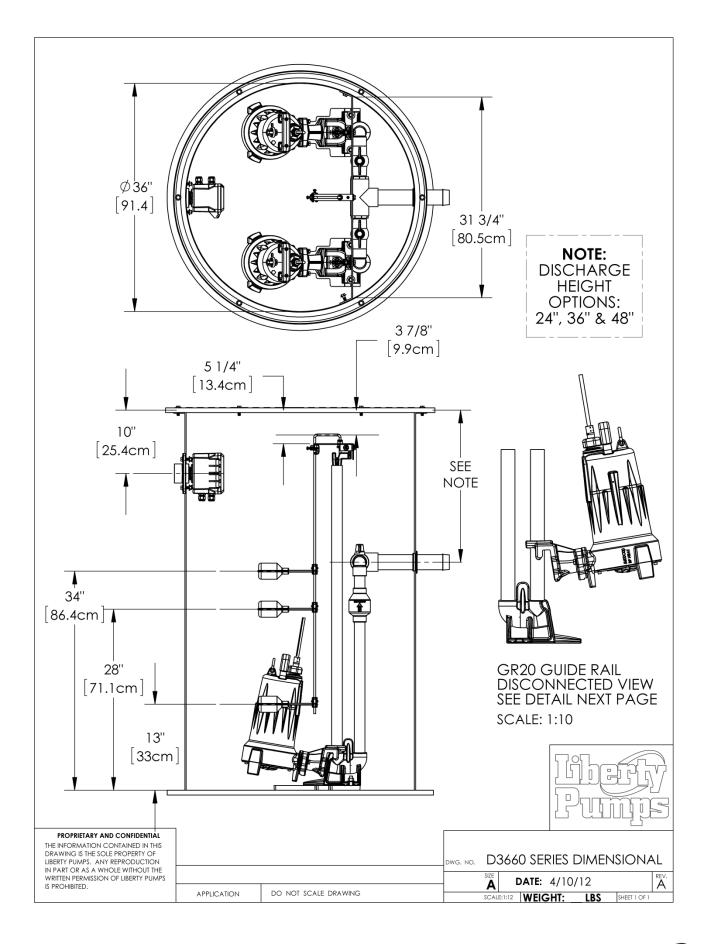




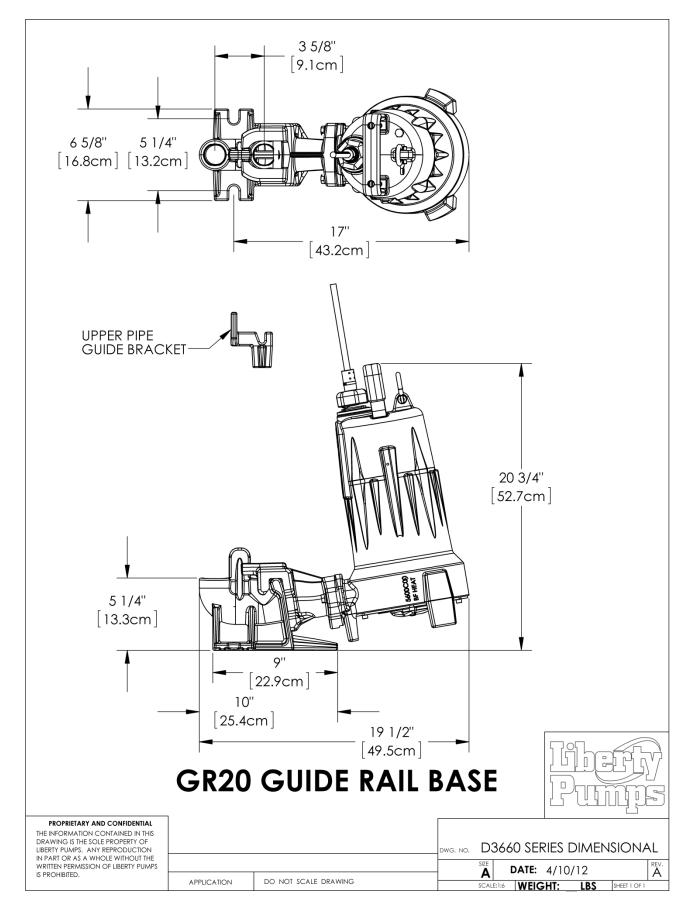
D3660LSG/LSGX - Series Dimensional Data













D3660LSG/LSGX - Series Electrical data

| MODEL | H P | VOLTAGE | PHASE | SF | FULL LOAD AMPS * (Per Pump) | LOCKED ROTOR AMPS * (Per Pump) | THERMAL OVERLOAD TEMP | STATOR WINDING CLASS | CORD LENGTH FT | DISCHARGE | STANDARD CONTROL PANEL * |
|----------------|--------|---------|-------|-----|--------------------------------------|---|-----------------------------|----------------------------|----------------------|------------|--------------------------------|
| D3660LSG202 | 2 | 208/230 | 1 | 1.0 | 15 | 53 | 135°C | В | 25 | 1-1/4" NPT | AE24H=3 |
| D3660LSG202-C | 2 | 208/230 | 1 | 1.0 | 15 | 53 | 135°C | В | 35 | 1-1/4" NPT | AE24HC=3 |
| D3660LSG203 | 2 | 208/230 | 3 | 1.0 | 10.6 | 61 | N/A | В | 25 | 1-1/4" NPT | AE34=3-511 |
| D3660LSG204 | 2 | 440-480 | 3 | 1.0 | 5.3 | 31 | N/A | В | 25 | 1-1/4" NPT | AE34=3-171 |
| D3660LSG205 | 2 | 575 | 3 | 1.0 | 4.9 | 31 | N/A | В | 25 | 1-1/4" NPT | AE54=3-161 |
| D3660LSGX202 | 2 | 208-230 | 1 | 1.0 | 15 | 53 | 135°C | В | 25 | 1-1/4" NPT | AE24H=3 |
| D3660LSGX202-C | 2 | 208-230 | 1 | 1.0 | 15 | 53 | 135°C | В | 35 | 1-1/4" NPT | AE24HC=3 |
| D3660LSGX203 | 2 | 208/230 | 3 | 1.0 | 10.6 | 61 | N/A | В | 25 | 1-1/4" NPT | AE34=3-511 |
| D3660LSGX204 | 2 | 440-480 | 3 | 1.0 | 5.3 | 31 | N/A | В | 25 | 1-1/4" NPT | AE34=3-171 |
| D3660LSGX205 | 2 | 575 | 3 | 1.0 | 4.9 | 31 | N/A | В | 25 | 1-1/4" NPT | AE54=3-161 |

*NOTE: AMPERAGE VALUES SHOWN IN THE TABLE ABOVE ARE FOR EACH PUMP. ELECTRICAL SERVICE SHALL BE SIZED TO SUPPORT BOTH PUMPS RUNNING SIMULTANEOUSLY.

D3660LSG/LSGX - Series Technical Data

| TANK | WOUND FIBERGLASS WITH ANTI FLOATATION FLANGE FIBERGLASS COVER STANDARD STEEL COVER OPTIONAL |
|--|--|
| CAPACITY | 264 GALLON TOTAL BASIN VOLUME (PUMP CYCLE = 75 GALLONS) |
| GUIDE RAIL | STANDARD -SCHEDULE 40 GALVANIZED OPTIONAL SCHEDULE 40 STAINLESS STEEL |
| GUIDE RAIL BASE / DISCONNECT (GR20) | CAST IRON |
| INLET HUB | 4" WITH FLANGE GASKET AND PIPE SEAL |
| DISCHARGE PIPING | 2" SCHEDULE 80 PVC |
| CONTROL PANEL | AE-SERIES NEMA 4X DUPLEX OUTDOOR ALTERNATING PANEL, WITH AUDIBLE (80 DBI) AND VISUAL HIGH WATER ALARM. |
| IMPELLER | 300 SERIES S.S. |
| PAINT | POWDERCOATING |
| MAX LIQUID TEMP | 140°F/ 60°C |
| MAX STATOR TEMP | 275°F/ 135°C |
| THERMAL OVERLOAD | 275°F/ 135°C (single phase only) |
| POWER CORD TYPE | SJOOW (1-phase) / SEOOW (3-phase) SOOW (external capacitor models) |
| MOTOR HOUSING | CLASS 25 CAST IRON |
| VOLUTE | CLASS 25 CAST IRON |
| SHAFT | 300 SERIES S.S. |
| HARDWARE | STAINLESS |
| ORINGS | BUNA N |
| MECHANICAL SEAL | UNITIZED SILICON CARBIDE |
| MIN BEARING LIFE | 50,000 HRS |
| WEIGHT | 490 LBS / 222 kg |

^{*} ADD **-IP** TO THE MODEL NUMBER **FOR IP-SERIES** PANEL UPGRADE.



D3660LSG/LSGX - Series Specifications

and a maximum flow of 38 GPM @ 10 feet of total dynamic head.

1.01 GENERAL The contractor shall provide labor, material, equipment, and incidentals required to provide (QTY) centrifugal grinder pumps as specified herein. The pump models covered in this specification are Series LSG/LSGX200 single phase grinder pumps. The pump furnished for this as manufactured by Liberty pumps. application shall be model 2.01 OPERATING CONDITIONS Each submersible pump shall be rated at 2 hp_____volts _____ phase 60 Hz. 3450 RPM. The unit shall produce_____G.P.M. at_____ feet of total dynamic head. The submersible pump shall be capable of handling residential and commercial sewage and grinding it to a fine slurry enabling it to be pumped over

long distances in pipelines as small as 1.25" in diameter. The LSG series single stage submersible pump shall have a shut-off head of 110 feet and a maximum flow of 50 GPM @ 10 feet of total dynamic head. The LSGX series two stage submersible pump shall have a shut-off head of 185 feet

3.01 CONSTRUCTION

os certified Series LSG/LSGX Grinder pumps as manufactured by Liberty Pumps, Bergen Each centrifugal grinder pump shall be equal to the c NY. The castings shall be constructed of class 25 cast iron. The motor housing shall be oil filled to dissipate heat. Air filled motors shall not be considered equal since they do not properly dissipate heat from the motor. All mating parts shall be machined and sealed with a Buna-N o-ring. All fasteners exposed to the liquid shall be stainless steel. The motor shall be protected on the top side with sealed cord entry plate with molded pins to conduct electricity eliminating the ability of water to enter internally through the cord. The motor shall be protected on the lower side with a dual seal arrangement. The first seal is a double lip seal molded in FKM fluoroelastomer or Buna N.

The second / main seal shall be a unitized hard face silicon carbide seal with stainless steel housings and spring.

The upper and lower bearing shall be capable of handling all radial thrust loads. The lower bearing shall have the additional ability to handle the downward axial thrust produced by the impeller and cutters by design of angular contact roller races. The pump housing shall be of the concentric design thereby equalizing the pressure forces inside the housing which will extend the service life of the seals and bearings. Additionally there shall be no cutwater in the housing volute in order to discourage the entrapment of flowing debris. The pump shall be furnished with stainless steel handle having a nitrile grip.

4.01 ELECTRICAL POWER CORD

The submersible pump shall be supplied with 25 feet of multiconductor power cord. It shall be cord type SJOOW (1-phase), SEOOW (3-phase), or SOOW (external capacitor models), capable of continued exposure to the pumped liquid. The power cord shall be sized for the rated full load amps of the pump in accordance with the National Electric Code. The power cable shall not enter the motor housing directly but will conduct electricity to the motor by means of a water tight compression fitting cord plate assembly, with molded pins to conduct electricity. This will eliminate the ability of water to enter internally through the cord, by means of a damaged or wicking cord.

5.01 MOTORS

All motors shall be oil filled and class B insulated NEMA B design, rated for continuous duty. Since air filled motors are not capable of dissipating heat as effectively, they shall not be considered equal. At maximum load, the winding temperature shall not exceed 135 degrees C unsubmerged. Single phase motors shall be capacitor start / capacitor run and have an integral thermal overload switch in the windings for protecting the motor.

6.01 BEARINGS AND SHAFT

An upper radial and lower thrust bearing shall be required. The upper bearing shall be a single ball / race type bearing. The lower bearing shall be an angular contact heavy duty ball / race type bearing, designed to handle axial grinder pump thrust loads. Both bearings shall be permanently lubricated by the oil, which fills the motor housing. The bearing system shall be designed to enable proper cutter alignment from shut off head to maximum load at 10 ' of TDH. The motor shaft shall be made of 300 or 400 series stainless steel and have a minimum diameter of .670".



7.01 SEALS

The pump shall have a dual seal arrangement consisting of a lower and upper seal to protect the motor from the pumping liquid. The lower seal shall be a FKM fluoroelastomer OR Buna N molded double lip seal, designed to exclude foreign material away from the main upper seal. The upper seal shall be a unitized silicon carbide hard face seal with stainless steel housings and spring equal to Crane Type T-6a. The motor plate / housing interface shall be sealed with a Buna-N o-ring.

8.01 IMPELLER

The impeller shall be a investment cast stainless steel impeller, with pump out vanes on the back shroud to keep debris away from the seal area. it shall be keyed and bolted to the motor shaft.

9.01 CUTTER MECHANISM

The cutter and plate shall consist of 440 stainless steel with a Rockwell C hardness of 55-60. The stationary cutter plate shall have specially designed orifices through it, which enable the slurry to flow through the pump housing at an equalized pressure and velocity. The stationary cutter shall consist of V shapes to maximize cutting action and arc shape exclusion slots to outwardly eject debris from under the rotary cutter. The rotary cutter shall have (4) blades and be designed with a recessed area behind the cutting edge to prevent the accumulation and binding of any material between rotary cutter and the stationary cutter. The cutting system must incorporate close tolerances for optimum performance. Ring or radial cutters, or those that grind on the outside circumference of shall not be considered equal.

10.01 CONTROLS

The pumps shall be controlled with a NEMA 4X outdoor duplex control panel with three float switches and a high water alarm or with optional IP Series NEMA 4X outdoor duplex control panel with transducer, adjustable set-points, data logging, and a high water alarm.

11.01 PAINT

The exterior of the casting shall be protected with Powder Coat paint.

12.01 SUPPORT

The pump shall have cast iron support legs, enabling it to be a free standing unit. The legs will be high enough to allow solids and long stringy debris to enter the cutter assembly.

13.01 SERVICEABILTY

Components required for the repair of the pump shall be shipped within a period of 24 hours.

14.01 FACTORY ASSEMBLED TANK SYSTEMS WITH GUIDE RAIL AND QUICK DISCONNECT DISCHARGE

Factory mounted guide rail system with pump suspended by means of bolt-on quick disconnect which is sealed by means of nitrile grommets. The discharge piping shall be schedule 80 PVC and furnished with a check valve and PVC shut-off ball valve. The tank shall be wound fiberglass, and an inlet hub shall be provided with the system.

15.01 TESTING

The pump shall have a ground continuity check and the motor chamber shall be Hi-potted to test for electrical integrity, moisture content and insulation defects. The motor and volute housing shall be pressurized, and an air leak decay test is performed to ensure integrity of the motor housing. The pump shall be run, voltage current monitored, and the tester checks for noise or other malfunction.

16.01 QUALITY CONTROL

The pump shall be manufactured in an ISO 9001 certified Facility.

17.01 WARRANTY

Standard limited warranty shall be 3 years.

