

Specifications:

Installation: **Exterior Dimensions:** Material:

Water use: **Finishes:**

Fittings included:

built-in wall mount W: 2 3/4" H: 2 3/4" solid brass construction ceramic cartridge 12 GPM (43.5 PSI) CR - polished chrome PN - polished nickel NI - brushed nickel BG - brushed gold 44 - matte black Rough-in # VST-CL or VST-CC and trim # 15ST.L.S-A

Features:

- stop valve •
- square backplate •
- lever handle •
- opens clockwise VST-CL or counterclockwise VST-CC (standard)
- volume valve with 90° rotating angle •
- 3/4" NPT water IN and OUT connections •
- 1" extension kit available •

Codes + Standards:

- Meets and exceeds applicable national codes ٠ and standards
- CAL-Green compliant •

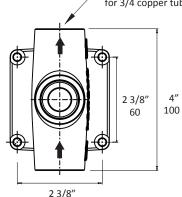


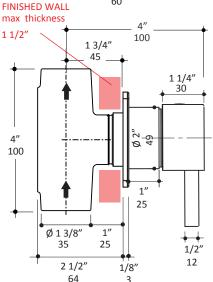
compliant when installed to specific requirements of this regulation

Recommended Items:

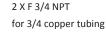
- **Replacement parts:** •
 - VST rough-in ٠
 - 15ST.L.S-A trim
 - VST-C ceramic cartridge ٠
 - VST-EX 1" extension kit







LACAVA reserves the right to revise any dimension or information on this sheet without notice. Dimensions are nominal and may vary within an industry accepted tolerance of 1/4". Drawings provided herein are meant to give the user an idea of the product and are not made to scale. Location of plumbing is meant for reference, your specific application may vary. Revised: 02/16/2024



Ø 2″

50

1 5/8" 40

CIGNO built-in stop valve

15ST.L.S-CC/CL

2 3/4" 70

2″

50

2 3/4'

70

