Embark™



Premium XL 20" x 36" arch medicine cabinet K-56151

Features

- 4" (102 mm) -deep shelves offer more room for larger jars, bottles, and grooming supplies
- Two adjustable tempered-glass shelves offer additional bathroom storage
- Full-overlay mirrored door with flat edges and arched top
- Mirrored interior
- Three-way adjustable slow-close hinges with 105° opening capability for easy cabinet access
- Easy-hang bracket mounts cabinet securely and simplifies surface-mount applications
- Includes side mirror kit for surface-mount installation



 Anodized aluminum construction with a durable rustproof and chip-resistant finish

Installation

- Mirrored door extends 10-1/2" (267 mm) above actual cabinet height of 25-1/2" (635 mm)
- Surface-mount or recessed
- Left-hand swing
- Includes mounting hardware for surface or recessed installation



Codes/Standards None Applicable

KOHLER® One-Year Limited Warranty

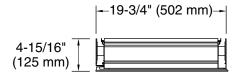
See website for detailed warranty information.

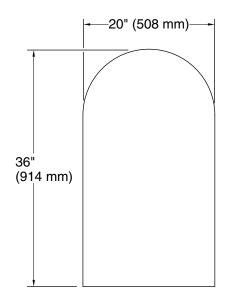




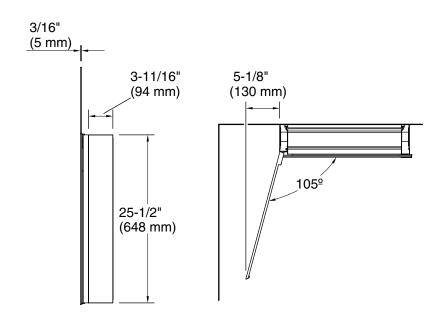


Premium XL 20" x 36" arch medicine cabinet K-56151





Technical InformationAll product dimensions are nominal.



Install this product according to the installation guide.