

# Iron Plains® Rectangle Wading Pool®

bathroom sink with Lavender Grey painted underside K-5400-LG

#### **Features**

- Rectangular basin.
- Overflow drain.

#### Material

- KOHLER® enameled cast iron.
- Lavender Grey interior and painted underside.

### Installation

- No faucet holes; requires wall-or counter-mount faucet.
- Vessel.

#### **Recommended Products/Accessories**

K-23726 Drain treatment K-23725 Cast iron cleaner

## **Optional Products/Accessories**

52047 Clamp Accessory Pack, 4 Ea.

## **Included Components**

Additional Components: 1193643 Basin clamps



ADA CSA B651

# Codes/Standards

ASME A112.19.1/CSA B45.2 ADA ICC/ANSI A117.1 CSA B651

# Lifetime Limited Warranty for KOHLER® Cast Iron Components

See website for detailed warranty information.

#### Available Colors/Finishes

Color tiles intended for reference only.

**Color Code Description** 

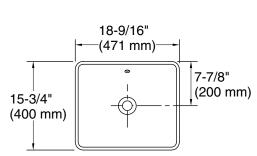
GRL Grey Lavender

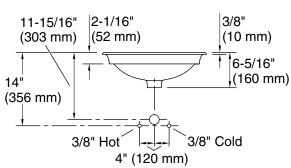


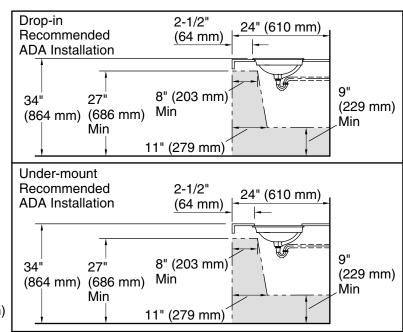


# Iron Plains® Rectangle Wading Pool®

bathroom sink with Lavender Grey painted underside K-5400-LG







### **Technical Information**

All product dimensions are nominal.

Bowl configuration: Single Installation: Vessel

Bowl area (Only): Length: 17-1/2" (445 mm)

Width: 14-3/4" (375 mm) Bowl depth: 4-9/16" (116 mm)

With overflow: Yes

Water depth: 2-15/16" (74 mm)

Drain hole: 1-3/4" (44 mm)

Template: 1222632-7, required, included

1222632-7, required, included 1222632-7, required, included

#### **Notes**

Install this product according to the installation instructions.

NOTICE: Countertop manufacturer or cutter must use the cut-out template provided with the product, or a current one provided by Kohler Co. (call 1-800-4-KOHLER). Kohler Co. is not responsible for cutout errors when the incorrect cut-out template is used.

ADA, CSA B651 compliant when installed to the specific requirements of these regulations.

