

Brockway™

36" wall-mount utility sink

K-3200-PAT

Features

- Single bowl
- 36" (914 mm) total width
- Teal painted underside
- Requires two K-730T70 faucets one K-8880 soap dish (sold separately)

Material

- KOHLER® enameled cast iron
- Acid-resistant enamel finish

Installation

Wall-mount

Recommended Products/Accessories

K-8880 Soap Dish K-8820 Sink Drain and Strainer K-730T70-4AJR Wall-mount lavatory faucet, 1.2 gpm K-730T70-4AR Wall-mount service sink faucet, 12 gpm K-23726 Drain treatment K-23725 Cast iron cleaner



Codes/Standards

ASME A112.19.1/CSA B45.2 IAPMO Certification

KOHLER® Enameled Cast Iron Kitchen and Bathroom Sink Lifetime Limited Warranty

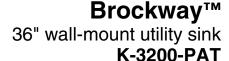
See website for detailed warranty information.

Available Colors/Finishes

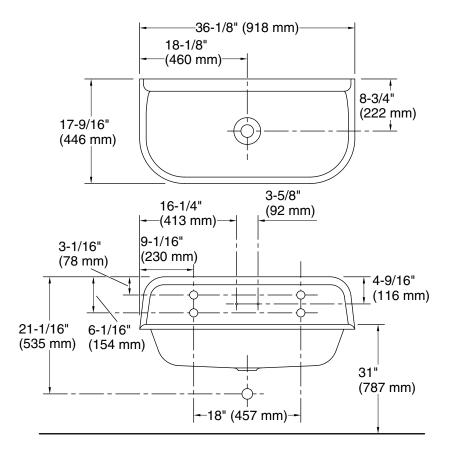
Color tiles intended for reference only.

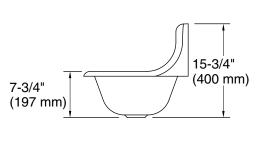
| Color | Code | Description |
|-------|------|-------------|
| | 0 | White |
| | 42 | Aspen Green |
| | 34 | Fresh Green |











Technical Information

All product dimensions are nominal.

Bowl configuration: Single Center(s): 5.5

Bowl area (Only): Length: 32" (813 mm)

Width: 14" (356 mm)

Water depth: 7" (178 mm)

Number of deck

holes:

Faucet hole spacing: 5-1/2" (140 mm)
Faucet hole(s): 1-1/2" (38 mm)
Soap/Lotion hole: 5/16" (8 mm)
Drain hole: 2-1/8" (54 mm)

Notes

Install this product according to the installation instructions.

NOTICE: Countertop manufacturer or cutter must use the current product template available at www.kohler.com or by calling 1-800-4KOHLER. Kohler Co. is not responsible for cutout errors when the incorrect cut-out template is used.

