Manual 1/8 GPF Urinal Flushometer K-13520



Features

Fixture-mount design.

Material

Brass construction.

Technology

Non-hold open piston technology for accurate activation.

Installation

Intended for urinal installations with 3/4" spud coupling connection.

Optional Products/Accessories

GP1118986 Flushometer Extension Kit





ADA |

Codes/Standards ASME A112.18.1/CSA B125.1 CSA B125.3 CSA B64 ASSE 1037/ASME A112.1037/CSA B125.37 EPA WaterSense® ADA ICC/ANSI A117.1 CSA B651 **OBC**

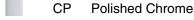
KOHLER® One-Year Limited Warranty

See website for detailed warranty information.

Available Colors/Finishes

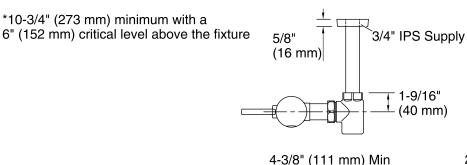
Color tiles intended for reference only.

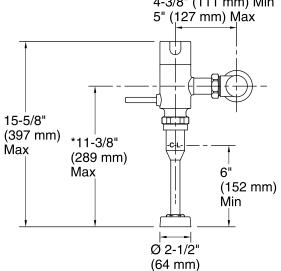
Color Code Description

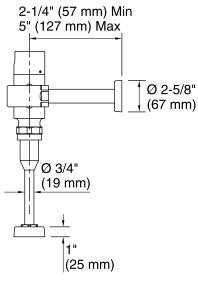




KOHLER, Faucets







Technical Information

All product dimensions are nominal.

Fixture pressure max 80 psi (551.6 kPa) (static):

Pressure and Supply Requirements

Fixture Supply Requirements

Max static pressure: 80 psi (551.6 kPa)
Min flowing pressure: 25 psi (172.4 kPa)
Min flow rate: 10 gpm (37.9 lpm)

Notes

Install this product according to the installation guide.

ADA, OBC, CSA B651 compliant when installed to the specific requirements of these regulations.

