

Bancroft® 5' Bath K-1150-LAW

Features

- Bask® heated surface creates spa-like relaxation with soothing warmth on your back, shoulders, and neck.
- Three heat settings allow you to customize the surface temperature.
- Molded lumbar support and armrests offer extra comfort while bathing.
- Integral apron.
- Integral flange helps prevent water from seeping behind wall and simplifies alcove installation.
- Textured bottom surface
- Left-hand drain.
- Coordinates with other products in the Bancroft collection.

Material

Acrylic

Installation

Three-wall alcove.

Additional Hydrotherapy Options

- Soaking Bath 1150-LA
- Soaking Bath + Bask heated surface 1150-LAW
- BubbleMassage air bath 1151-GLA
- VibrAcoustic 1151-VBLA
- VibrAcoustic + Bask heated surface 1151-VBLAW
- Whirlpool 1151-LA
- Whirlpool + heater 1151-HL
- Whilrpool + Bask heated surface 1151-LAW

Recommended Products/Accessories

K-1491 Bath/Whirlpool Pillow K-1601 Bath/Whirlpool Footstop K-7259 Clearflo Bath Drain K-11677 Bath Drain K-24916 Wireless Music Kit



Codes/Standards

CSA B45.5/IAPMO Z124 ASTM A888 ASTM E662 UL 1795

KOHLER® Plastic Baths and Receptors Lifetime Limited Warranty KOHLER® Hydrotherapy Components Five-Year Limited Warranty

See website for detailed warranty information.

Available Colors/Finishes

Color tiles intended for reference only.

Color	Code	Description
	0	White
	96	Biscuit
	47	Almond
	NY	Dune
100	G9	Sandbar

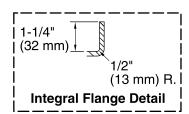


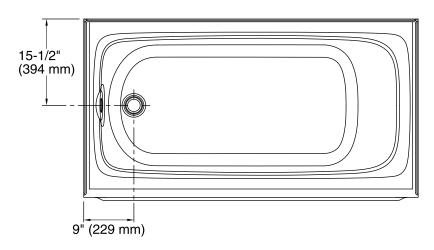


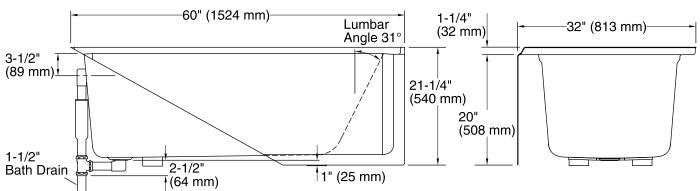
Bancroft® 5' Bath

K-1150-LAW

No change in measurements if connected with drain illustrated. (K-11677)







Required Electrical Service

One circuit required, protected with Class A Ground-Fault Circuit-Interrupter (GFCI). Outside North America, this device may be known as a Residual Current Device (RCD).

Heated Surface: 120 V, 15 A, 60 Hz

Technical Information

All product dimensions are nominal.

Installation: Three-wall alcove

Drain location: Left

45" x 22" (1143 mm x 559 mm) Basin area, bottom: 54" x 25" (1372 mm x 635 mm) Basin area, top:

80 lbs (36.3 kg) Weight:

Minimum floor load: 40 lbs/ft2 (195.3 kg/m2)

15" (381 mm) Water depth: Water capacity: 60 gal (227.1 L)

Electrical component Heated Surface: 120 V, 0.5 A, 60 Hz, 65

rating:

Minimum flat for door: 2" (51 mm)

Notes

Measure your actual product for rough-in details. Install this product according to the installation instructions.

The hot water supply should be 70% of the capacity of the bath or greater. Installations will vary.

