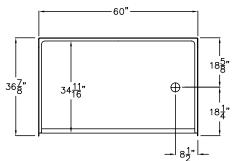
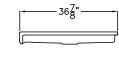
## SAFE. ACCESSIBLE. BATHING SOLUTIONS.

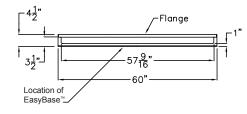
## **UPGRADE** to solid surface

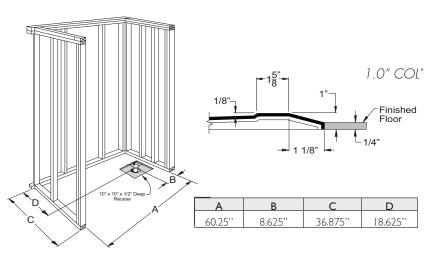












## MPB 6036 BF I.0 L/R

OUTER DIMENSION	60'' × 36.875'' × 4.5''
THRESHOLD	1.0'' COL*
DRAIN	Left or Right
HANDED	Drain
SHIPPING WEIGHT	63
LOAD FACTOR	0.24
TRUCK LOAD FACTOR	0.24







Barrier Free Threshold

Free Solid Surface old Finish

AcryIX† Finish

## NOTES

\*COL Change of level threshold has a manageable 0.25" vertical rise to easily coordinate with minimum finished flooring.

**CODES** code compliant with IPC, UPC, and ANSI Z 124.2 only.

**EasyBase**<sup>™</sup> Self-supporting and pre-levelled shower base, EasyBase<sup>™</sup>, is standard on all barrier free shower bases. EasyBase<sup>™</sup> is not offered on EasyStep<sup>™</sup> models.

**RAPID SHIP** All shower bases are in stock for rapid shipment - ships in four business days.

WARRANTY All shower bases are offered with an unprecedented lifetime limited warranty.



THE PRAXIS COMPANIES | praxiscompanies.com customer service 800.443.7269