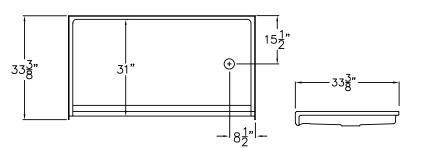
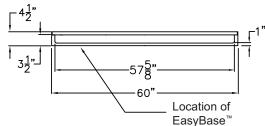
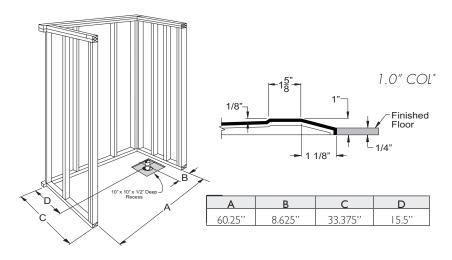
SAFE. ACCESSIBLE. BATHING SOLUTIONS.

UPGRADE to solid surface









MPB 6033 BF 1.0 L/R

OUTER DIMENSION	60''×33.375''×4.5''
THRESHOLD	1.0'' COL*
DRAIN	Left or Right
HANDED	Drain
SHIPPING WEIGHT	56
LOAD FACTOR	0.21
TRUCK LOAD FACTOR	0.21





Barrier Free Solid Surface Threshold Finish

AcrylX' Finish

NOTES

***COL** Change of level threshold has a manageable 0.25'' vertical rise to easily coordinate with minimum finished flooring.

CODES code compliant with IPC, UPC, and ANSI Z 124.2 only.

EasyBase[™] Self-supporting and pre-levelled shower base, EasyBase[™], is standard on all barrier free shower bases. EasyBase[™] is not offered on EasyStep[™] models.

RAPID SHIP All shower bases are in stock for rapid shipment - ships in four business days.

WARRANTY All shower bases are offered with an unprecedented lifetime limited warranty.



THE PRAXIS COMPANIES | praxiscompanies.com customer service 800.443.7269