## Elkay Weldbilt Stainless Steel 51" x 27-1/2" x 14" Floor Mount Double Compartment Scullery Sink

Model(s) WNSF82482

## PRODUCT SPECIFICATIONS

Elkay Weldbilt Stainless Steel 51" x 27-1/2" x 14" Floor Mount, Double Compartment Scullery Sink. Sink is manufactured from 14 gauge 304 Stainless Steel with a Buffed Satin finish, Center drain placement. Sinks supported by (4) 16 gauge stainless steel, 1-5/8" O.D. tubular legs with bullet shaped feet adjustable up to 1".

Material:	304 Stainless Steel
Finish:	Buffed Satin
Gauge:	14
Number of Bowls:	2
Sink Dimensions:	51" x 27-1/2" x 44"
Bowl 1 Dimensions:	24" x 24" x 14"
Bowl 2 Dimensions:	24" x 24" x 14"
Backsplash Height:	8
Leg Type:	Stainless Steel
Drain Size:	3-1/2" (89mm)
Drain Location:	Center

Custom Options	
□ Type 316 Stainless Steel	
Drain Location	
□ Right Rear	□ Left Rear
□ Center	□ Center Rear
Overflow Location	
□ Front	□ Left
□ Rear	□ Right
Alternate Punching	
□ Faucet Model:	□ Punch Required:
Sink Size	
□ Bowl Width:	□ Drainboard Width:
□ Bowl Depth:	□ Backsplash Height:
*Ontions available if applicable	

<sup>\*</sup>Options available if applicable



## AMERICAN PRIDE. A LIFETIME TRADITION.

Like your family, the Elkay family has values and traditions that endure. For almost a century, Elkay has been a family-owned and operated company, providing thousands of jobs that support our families and communities.



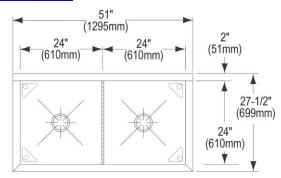
**Product Compliance:** 

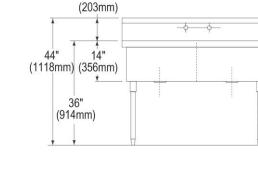
ASME A112.19.3/CSA B45.4 BUY AMERICAN ACT


NSF<sub>2</sub>



Clean and Care Manual (PDF) Limited Warranty (PDF)







In keeping with our policy of continuing product improvement, Elkay reserves the right to change product specifications without notice. Please visit elkay.com for the most current version of Elkay product specification sheets. This specification describes an Elkay product with design, quality, and functional benefits to the user. When making a comparison of other producers' offerings, be certain these features are not overlooked.

<sup>\*\*</sup>Drainboards over 25-1/2" wide furnished with one tubular leg.

<sup>\*\*\*</sup>Drainboards over 48" wide furnished with two tubular legs.