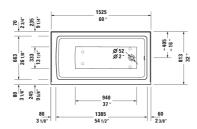
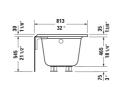
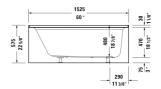
DURAVIT











Bathtub with panel height 21"	Dimension	Weight	Order number
above floor rough, rectangle, with integrated panel and f flange clips, tub feet, drain right, cUPC $\$$ listed*, Sanitary acrylic			
Colors			
00 White			
Variant			
Base tub	60" x 32" Inch	105.8 lb	700438000000090
Infobox			
* Complies with the following standards: CSA B45.5/IAPM0 Z124			
Suitable products			
Waste and overflow plastic, Chrome trim,			791224
Flange clips 6 pcs., (included), for Architec bathtubs with integrated panel (height 19 1/4") and flange,			790160
Chromed cover fits waste and overflow # 791255,			791225
Tub feet 4 pieces, (included), for Architec bathtubs with integrated panel (height 20 3/8") and flange,			790164
			791255

All drawings contain the necessary measurements which are subject to standard tolerances. They are stated in inch & mm and are non-binding. Exact measurements, in particular for customized installation scenarios, can only be taken from the finished ceramic piece.