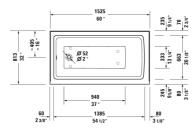
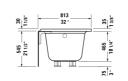
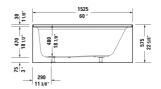
DURAVIT











| Bathtub with panel height 21" | Dimension | Weight | Order number |
|---|----------------|----------|----------------|
| above floor rough, rectangle, with integrated panel and flang flange clips, tub feet, drain left, cUPC® listed*, Sanitary acryl | | | |
| Colors | | | |
| 00 White | | | |
| Variant | | | |
| Base tub | 60" x 32" Inch | 105.8 lb | 70043700000090 |
| Infobox | | | |
| * Complies with the following standards: CSA B45.5/IAPMO Z | 124 | | |
| | | | |
| Suitable products | | | |
| Waste and overflow plastic, Chrome trim, | | | 791224 |
| Flange clips 6 pcs., (included), for Architec bathtubs with integrated panel (height 19 1/4") and flange, | | | 790160 |
| Chromed cover fits waste and overflow # 791255, | | | 791225 |
| Tub feet 4 pieces, (included), for Architec bathtubs with integrated panel (height 20 3/8") and flange, | | | 790164 |
| Waste and overflow brass, Chrome trim, | | | 791255 |
| | | | |

All drawings contain the necessary measurements which are subject to standard tolerances. They are stated in inch & mm and are non-binding. Exact measurements, in particular for customized installation scenarios, can only be taken from the finished ceramic piece.