

Wall Handle Trim

## **Features**

- 25+ artisan finishes including 12 PVD finishes
- All brass construction



TO-40-W shown

## **TO-40-W TO-40X-W** TO-4006L TO-4006XL



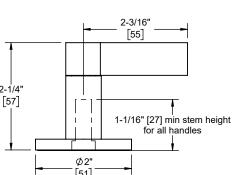
TO-40X-W



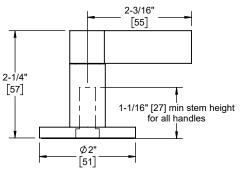
## **Codes/Standards Applicable**

Product meets or exceeds the following:

ASME A112.18.1/CSA B125.1



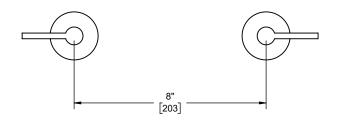
TO-40-W shown



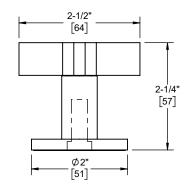
TO-4006L shown







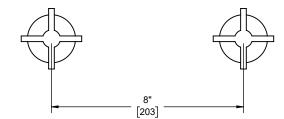
TO-40X-W shown



TO-4006XL shown







Specifications subject to change without notice

Dimensions are inches, rounded to 1/16" [Dimensions in brackets are mm, rounded to 1mm]