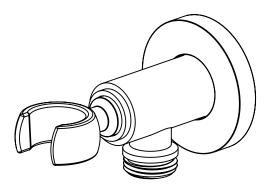


<u>Shower</u>

Features

SH-25-65

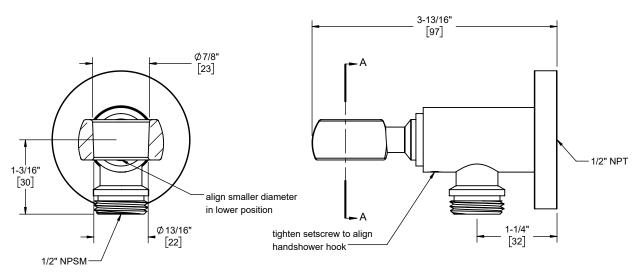
- 25+ artisan finishes including 12 PVD finishes
- · All brass construction
- 1/2" FIP inlet connection
- 1/2" standard hose connection
- · Accepts most conical handshower hoses



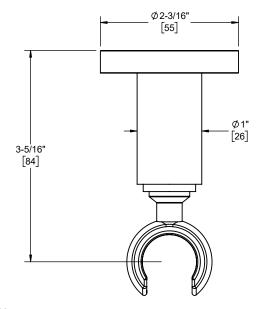
Codes/Standards Applicable

Product meets or exceeds the following:

ASME A112.18.1/CSA B125.1



SECTION A-A



Specifications subject to change without notice

Dimensions are inches, rounded to 1/16" [Dimensions in brackets are mm, rounded to 1mm]