LB9020 SPECIFICATIONS

metrix single-hole wall mounted bidet

FEATURES:

- Streamlined, one piece wall-mounted design with overflow
- Vitreous china
- Standard two-bolt installation system
- Skirted styling with concealed drain for easy cleaning
- ADA compliant when installed at the required height of 17" (430mm) - 191/4" (489mm)

SPECIFICATIONS:

Ø134" (Ø45mm) Drain Diameter: Weight: 43lbs (19.5kg)*

Warranty: One Year Limited Warranty

Material: Vitreous China Shipping Weight: 57lbs (26kg)*

Shipping Dimensions: (LWH) 241/2" x 173/4" x 171/4"

(620mm x 450mm x 435mm)*

FINISH/COLOR:

White

ACCESSORIES (sold separately):

- Geberit carrier 111.520.00.1 (not included)
- Bidet mixer TOX611, TSU611 & TSP611 available
- LW6008, LW6020A + LW6030A coordinating toilet

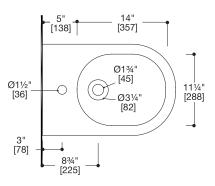
INSTALLATION NOTES:

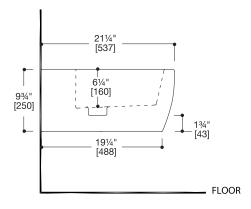
Install this product according to the installation guide. Our products must be installed by certified professionals only.

CODES / STANDARDS APPLICABLE:

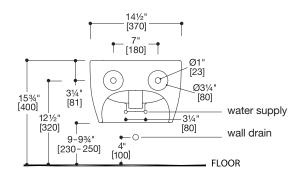
- ADA compliant when installed at the required height of 17" (430mm) - 191/4" (489mm)
- Meets or exceeds ANSI / ASME standard A112.19.2 and CAN / CSA B 45 requirements
- ASME A112.19.2.2003
- IAPMO / UPC / cUPC
- ASME A112.19.5-2005 / CSA B125.3-2005
- CSA B45.0; CSA B45.1







*recommended mounting dimensions





*Approximate measurements for comparison only. Note: These dimensions and specifications are subject to change without notice.

