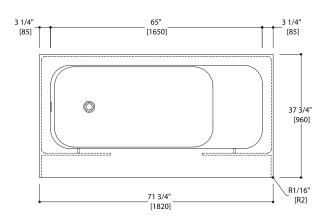
BT6100 SPECIFICATIONS amanpuri·1 blu·stone[™] bathtub with recessed shelving

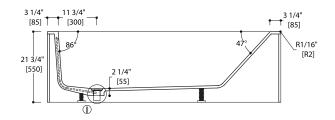
BATHTUB FEATURES:

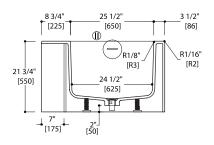
- Seamless, one-piece blu·stone[™] bathtub with 3-sided apron
- Suitable for freestanding or alcove installation
- 71¾" L x 37¾" W x 21¾" H
- Deep soaking tub, with 85 gallon (320L) capacity
- Includes integral slot overflow & matching blu stone™ waste cover
- Left drain installation as standard
- Right drain installation available (Tier 1 item: BT6100R)
- Adjustable levelling feet
- Extended front deck area suitable for deck-mount faucet installation
- Made of blu stone[™], providing the look and feel of natural stone
- Stronger and more durable than acrylic
- Non-porous, stain resistant surface that does not require sealing
- Does not promote bacteria, mold or fungi
- Designed for modular recessed shelving, with a choice of 51 collection Hard Surface Technology (HST) or White Matte lacquer finish
- Vanities & mirrors are available in coordinating finishes
- Alcove installation requires separate tile flange
- (recommend TF.BTSB tile flange, sold separately)
- Blu recommends Island tub drain for easy installation of freestanding tubs (BTWaste.RN or BTWasteCI.RN, sold separately)

BATHTUB SPECIFICATIONS:

Basin Area:	65" (1650mm) x
Top Area:	25½" (650mm)* 71¾" (1820mm) x 37¾" (960mm)*
To Overflow:	2½" (65mm)*
Water Depth:	15" (380mm)*
Capacity:	85G (320L)*
Slope of Backrest:	47°*
Weight:	454lbs (206kg)*
Hot water supply req'd:	Should be 70% of water
	capacity of tub or greater
Warranty:	Five Year Warranty (Residential use)
	One Year Warranty (Commercial use)
Material:	blu∙stone™
Shipping Weight:	586lbs (266kg)*
Shipping Dimensions:	(LWH) 74½" x 40½" x 22¾"
	(1890mm x 1030mm x 580mm)*







2 1/2 [65]

Ø3¼" [Ø82]

Ø1¾ [Ø46]

DETAIL

[10]

[35]

White Matte INSTALLATION NOTES:

BATHTUB FINISH:

Install this product according to the installation guide. Floor support under bath must provide for a minimum of 1400 lbs (635kg). Installation will vary. Our products must be installed by certified professionals only and according to our installation guide as well as federal, provincial / state a local building codes and regulations.

CODES / STANDARDS APPLICABLE:

- Meets or exceeds ANSI / ASME standard CSA B45.5.11 / IAPMO Z124
- IAPMO / ANSI Z124.8
- CSA



*Approximate measurements for comparison only. Note: These dimensions and specifications are subject to change without notice.





1/4"

[8]

3 1/4"

[80]

DETAIL I

BT6100 SPECIFICATIONS

amanpuri·1 blu·stone[™] bathtub with recessed shelving

RECESSED SHELVING FEATURES:

- Sustainably crafted with non-VOC material with the lowest formaldehyde emissions
- Water repellant wood fiber panels also ensure defence against humidity
- Available in a range of 51 collection Hard Surface Technology (HST) or White Matte lacquer finish


FURNITURE SPECIFICATIONS:

- 1: BT6101 Master Shell (LWH) 70" (1778mm) x 63/4" (170mm) x 201/4" (517mm)*
- 2: BT6102 Shelving Unit (LWH) 16¾" (424) x 5½" (143mm) x 17¼" (437mm)*
- 3: BT6105 Deck-mount Faucet Cover (LWH) 16%" (424mm) x 51/2" (143mm) x 171/4" (437mm)*

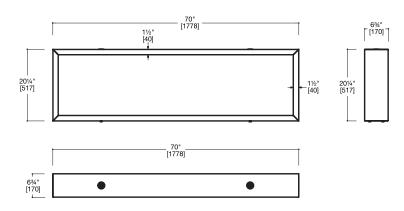
Warranty:	Five Year Warranty (Residential use)
	One Year Warranty (Commercial use)

Material: Hard Surface Technology (HST) & Lacquer

SHELVING FINISHES:



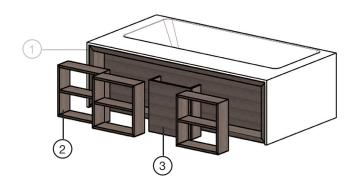
1) BT6101 master shell





BT6100 SPECIFICATIONS

amanpuri·1 blu·stone[™] bathtub with recessed shelving



2 BT6102 shelving unit

