POMPEI 59" FREESTANDING ACRYLIC TUB

Cat. No. ATOVN59D





L: 59" W: 27-1/8" H: 23-3/8"

Water depth: 16-3/4" to top of tub

The following is recommended for ATOVN59D tubs:

- •Faucets: part #4602,4604, 7082 or 7088
- •Rigid, freestanding supplies: part #4502
- •Freestanding filler: part #7932,7952 or 7918 (Does not need bath supplies)
- Leg tub drain: part #5599LT or 5599TS




Overflow can be drilled. With overflow drilled this tub requires drain 5599PD. Tubs that have been drilled with overflow are "special order" and

are not returnable.

Gallon Capacity without OF: 58
Shipping Weight: 158 lbs.
Empty Weight: 88 lbs.
Filled Weight without OF: 311 lbs.





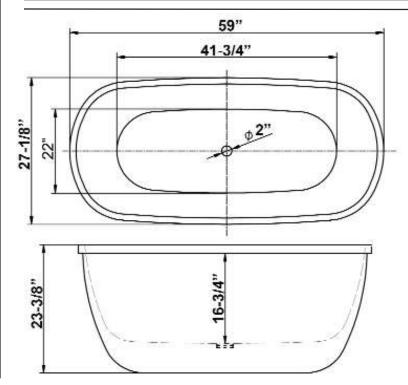
(Air jet configuration if system is added, more info on page 2.)

Features:

- ► Acrylic construction for lighter weight
- ► Interior and exterior walls acrylic sheets
- ► Air between walls provides insulation to help retain warmth
- ► Rim is 1-1/2" wide
- ► No faucet holes
- ► No overflow
- ► Tub is thoroughly inspected before shipment
- ► IAPMO Certified
- ► Option to add foam insulation between tub walls available
- ► New: Air jet system now available, more info on page 2



Custom Colors Available (inside of tub is always white enamel): Painted bathtubs are considered "special order" and are not returnable \$160 Bisque or Black \$250 Designer Color



Dimensions of fixture are nominal and specifications subject to change without notice.

Cat. No. AIR KIT 1, AIR KIT 2





- A AIR JET Bottom air jets for maximum bubble action.
- B BLOWER The heart of the massage system.
- C MANIFOLD Double back flow security prevention device.
- D FLEXIBLE PVC HOSING IAPMO certified.
- MAIN AIR INTAKE HOSE High temperature and pressure resistant.

Air Kit is installed in tub before shipment

Features:

- ▶ 750 Watt blower motor operates system
- ▶300 Watt air heater warms air
- ► System powered by 120V
- ▶ 16 brass air jets placed in bottom of tub
- ► Each air jet has 24 holes
- ► Air jet caps available in white (AIR KIT 1) or black (AIR KIT 2)
- ► Includes 1¼" x 3' main air hose plus 1¼" x 9' extension hose
- ► Automatic system purge after each use
- ► Automatic safety timer turns off system after 20 minutes

Rectangular bathtub

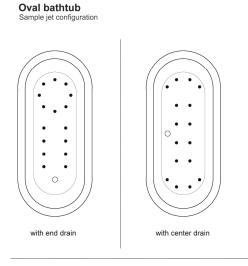
- ► Includes water tight remote control
- ➤ Compatible with most acrylic, copper and resin tubs with no feet
- ▶ Not available with cast iron tubs or tubs with feet

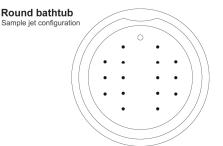
INSIDE TUB VIEW - WILL VARY BY TUB DESIGN

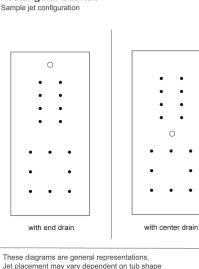




Remote







Jet placement may vary dependent on tub shape

