
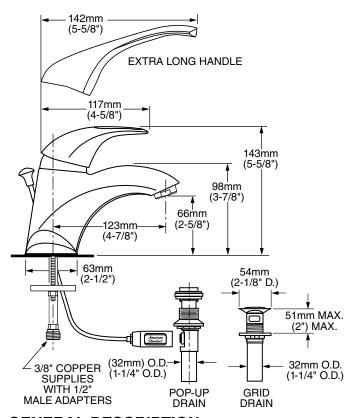


RELIANT® 3 SINGLE CONTROL LAVATORY FAUCET



7385.040 Shown

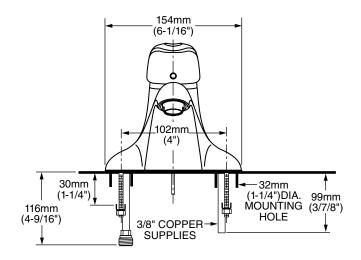


GENERAL DESCRIPTION:

All metal body with choice of Metal Lever or Indexed Metal Lever Handle. Washerless 47mm ceramic disc valve cartridge with integral hot limit safety stop. Durable cast brass waterway with copper supplies (available with or without 1/2" male adapters). 20" (500mm) long flexible stainless steel drain cable is pre-assembled to faucet body (on 7385.040/045). Metal Speed Connect® drain body (on 7385.040/045) with 1-1/4" (32mm) tail piece. 1.5 gpm/5.7L/min. maximum flow rate.

MODEL NUMBER:

- ☐ 7385.040 Reliant 3 Single Control Centerset
 Metal Lever Handle. Metal Speed Connect® pop-up drain.
 3/8" copper supplies.
- ☐ 7385.043 Reliant 3 Single Control Centerset Indexed Metal Lever Handle. Grid drain. Less pop-up hole.
- ☐ 7385.044 Reliant 3 Single Control Centerset Same as above. Less drain. Less pop-up hole.
- ☐ 7385.045 Reliant 3 Single Control Centerset
 Metal Lever Handle. Metal Speed Connect® pop-up drain.
 3/8" copper supplies with 1/2" male adapters.
- ☐ 7385.046 Reliant 3 Single Control Centerset Indexed Metal Lever Handle. Grid drain. Less pop-up hole.
- ☐ 7385.047 Reliant 3 Single Control Centerset Same as above. Less drain. Less pop-up hole.



PRODUCT FEATURES:

Cast Brass and copper waterway: Strong and durable. **Ceramic Disc Valve Cartridge:** Assures smooth, precise valve control and a lifetime of drip-free, maintenance-free performance.

Adjustable Hot Limit Safety Stop: Limits the amount of hot water allowed to mix with cold. Reduces the risk of accidental scalding.

Lead Free: Faucet contains ≤ 0.25% total lead content by weighted average.

Exclusive Speed Connect Metal Drain:

- Fewer parts. Installs in less time.
- No adjustments required seals the first time, every time.
- Flexible stainless steel cable installs effortlessly in tight spaces.

Choice of Finishes: Available in Polished Chrome or Satin Nickel (PVD).

SUGGESTED SPECIFICATION

Single control lavatory fitting shall feature an all metal body with metal lever handle. Shall feature a cast brass and copper waterway. Shall also feature a washerless ceramic disc valve cartridge with integral hot limit safety stop. Shall also feature a metal drain body with stainless steel cable actuation. Fitting shall be American Standard Model # 7385._____.

© 2015 AS America, Inc. Revised 4/13

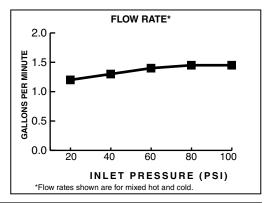


RELIANT® 3 SINGLE CONTROL LAVATORY FAUCET

CODES AND STANDARDS

These products meet or exceed the following codes and standards:

ANSI A117.1 ASME A112.18.1 CSA B 125 NSF 61/Section 9 and Annex G



		Finish Options	
Product		Polished Chrome	PVD Satin Nickel
Number	Description	002	295
7385.040	Reliant 3 Single Control Centerset. Metal Lever Handle. Metal Speed Connect [®] pop-up drain. 3/8" copper supplies.		
7385.043	Reliant 3 Single Control Centerset. Indexed Metal Lever Handle. Grid drain. Less pop-up hole.		
7385.044	Reliant 3 Single Control Centerset. Same as above. Less drain. Less pop-up hole.		
7385.045	Reliant 3 Single Control Centerset. Metal Lever Handle. Metal Speed Connect ® pop-up drain. 3/8" copper supplies with 1/2" male adapters.		
7385.046	Reliant 3 Single Control Centerset. Indexed Metal Lever Handle. Grid drain. Less pop-up hole.		
7385.047	Reliant 3 Single Control Centerset. Same as above. Indexed Less drain.Less pop-up hole.		

£	Meets the American Disabilities Act Guidelines and ANSI A117.1 Requirements for the physically challenged.

- *PCA Pressure Compensating
- **To modify a product, add suffix after the 4th digit (ex. 2064F05101.002)
- ***Modified product models are NOT WaterSense certified.

7385.040/045	

 Metal Lever Handle Speed Connect metal drain



- Indexed (Red/Blue) metal lever handle Less drain, less pop-up hole
- - Indexed (Red/Blue) metal lever handle
 - Less drain, less pop-up hole

7385.044/047

	Available Modifications***	Part Suffix**	Part Suffix**	Part Suffix**
Drain Options	Less Pop-up Drain; With Hole and Pop-up Rod	_XPR		
dle	Indexed Metal Lever Handle (Red/Blue)	RB	Included	Included
Handle Options	Long lever handle	LH	_LH	LH
Flow Control Options	0.5gpm (1.9Lpm) PCA* Spray	F05	F05	F05
	Vandal-Resistant 1.5gpm/5.7L/min. PCA* Aerator		V15	V15
	1.0gpm (3.8Lpm) PCA Aerator	F10	F10	F10
	Vandal-Resistant 1.0gpm (3.8Lpm) PCA Aerator	V10	V10	V10
	Non-Aerated Vandal-Resistant 0.5gpm/1.9L/min. PCA Spray		V05	V05

Revised 4/13 © 2015 AS America, Inc.