

Submittal Sheet

Aquatic products may be specified as Lasco Bathware.

16036BFLP

2

with Seat

| CUSTOMER: | STANDARD FEATURES - Pre-leveled base - Barrier-free design - Center drain location - Slip resistant, textured bottom [ASTM F-462] CONFIGURATION - Fully equipped with seat — ADA/ANSI Seat location - LH RH | |
|---|--|--|
| PLUMBING CONTRACTOR APPROVAL // DATE GENERAL CONTRACTOR APPROVAL // DATE ENGINEER APPROVAL // DATE ARCHITECT APPROVAL // DATE | Includes one 24" x 1¼" diameter grab bar located on the side wall; One 30" x 1¼" diameter grab bar located on the back wall; white-cushioned, L-shaped fold-up seat; pressure balancing mixing valve and hand-held shower assembly (on back wall offset seat), per ADA/ANSI guidelines CUSTOM OPTIONS (not avail. if ADA/ANSI config. is selected) Fixture Wall LH RH Back Wall Grab bars: One 24" (side wall) and one 30" (back wall) Stainless steel (1¼" dia.) LH RH Powder-coated white (1¼" dia.) LH RH L-shaped fold-up seat LH RH Cushioned white Phenolic teak Phenolic white Hand-held shower assembly with 30" slide bar and 60" hose Pressure balancing mixing valve | |
| ADA compliant showers with NO interior threshold will have water escape onto the bathroom floor. Aquatic highly recommends you take the following precautions: Install only the minimum number of ADA units without an interior threshold required for each job. If possible install Aquatic's accessible models that have a ¼" interior threshold to reduce the amount of water that escapes from the shower. When installing units with NO interior threshold, install a <u>FLOOR DRAIN</u> to control the water that escapes onto the bathroom floor. Depending on your application, you may choose to install Aquatic's vinyl flexible dam or removable threshold, which helps better retain water within the shower. However, these items may not necessarily meet ADA or other code requirements. Always confirm code compliance with your local building authority. | OPTIONAL ACCESSORIES (available for all models) Soap dish Vinyl flexible dam Removable threshold Colors: Standard White Upgraded Almond Biscuit Bone Other (contact customer service for custom color options) Additional accessories: For pricing of units and additional options, reference the Aquatic Price Book. | Int. Dim. 57 %W x 31 D x 76 %H Ext. Dim. 60 ¼ W x 37 ½ D x 78 ½ H Skirt Ht. 1 ¼" skirt Packaged Wt. 212 lbs. gross Material AcrylX™ applied acrylic Warranty 30-year Warranty |

To complete your order, this document must be signed and faxed to the Aquatic Centralized Customer Service Center. Fax (866) 544-5353 • Phone (800) 945-2726

Rev. 04.28.20

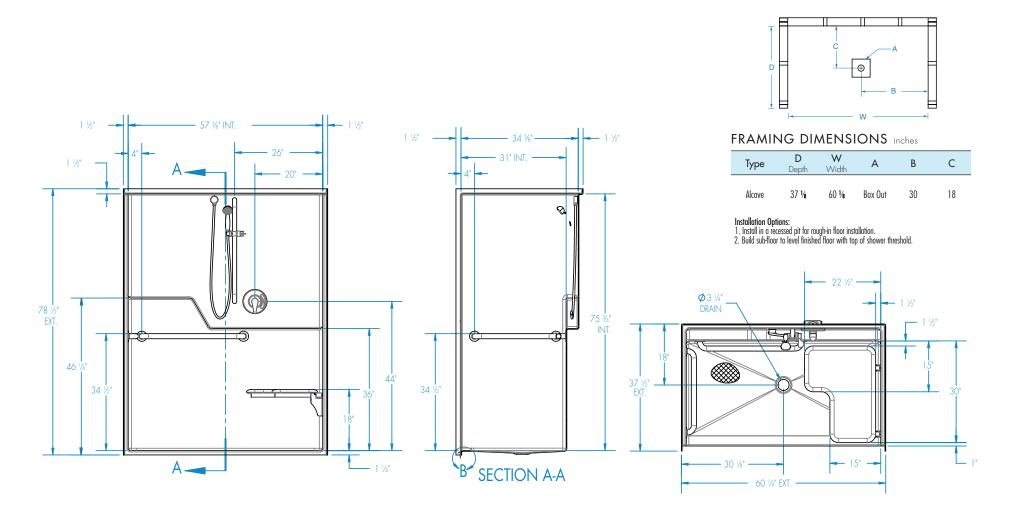
ESPMG

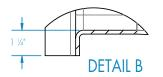
inches



16036BFLP with Seat

Please indicate changes needed.





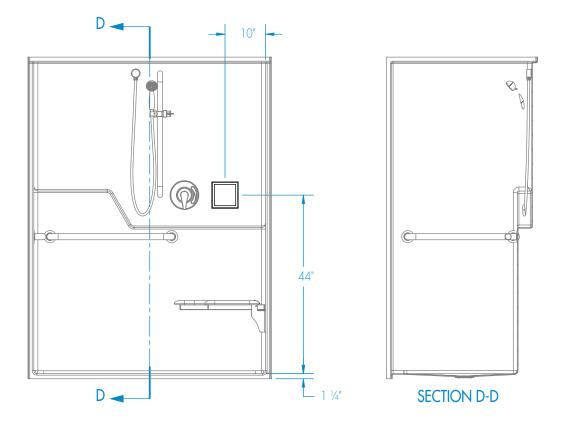
Shell tolerance: +O, – $3\!\!/ 8''$ All other tolerances: $\pm 1\,''$







Soap Dish Locations (Standard Valve Configuration)



Shell tolerance: +0, – $\frac{3}{8}$ " All other tolerances: ±1"